UNITED STATES SECURITIES AND EXCHANGE COMMISSION WASHINGTON, D.C. 20549

SCHEDULE 14A (Rule 14a-101)

SCHEDULE 14A INFORMATION Proxy Statement Pursuant to Section 14(a) of the Securities Exchange Act of 1934

	the Securities Exchange Act of 1994							
Filed	d by the Registrant □ Filed by a Party other than the Registrant ⊠							
Chec	ck the appropriate box:							
	Preliminary Proxy Statement							
	Confidential, for Use of the Commission Only (as permitted by Rule 14a-6(e)(2))							
	Definitive Proxy Statement							
\boxtimes	Definitive Additional Materials							
	Soliciting material Pursuant to §240.14a-12							
	Crown Castle Inc. (Name of Registrant as Specified in Its Charter)							
	BOOTS PARALLEL 1, LP BOOTS, LP BOOTS GP, LLC BOOTS CAPITAL MANAGEMENT, LLC 4M MANAGEMENT PARTNERS, LLC 4M INVESTMENTS, LLC WRCB, L.P. CHARLES CAMPBELL GREEN III DAVID P. WHEELER THEODORE B. MILLER, JR. TRIPP H. RICE							
	(Name of Person(s) Filing Proxy Statement, if other than the Registrant)							
Payn	ment of Filing Fee (Check the appropriate box):							
	No fee required. Fee paid previously with preliminary materials. Fee computed on table below per Exchange Act Rules 14a-6(i)(4) and 0-11.							

Boots Capital Management, LLC ("Boots Capital"), together with the other Participants named herein ("Boots"), have filed a definitive proxy statement and accompanying GOLD universal proxy card with the Securities and Exchange Commission (the "SEC") to be used to solicit proxies for, among other matters, the election of their slate of director nominees at the 2024 annual meeting of stockholders (the "2024 Annual Meeting") of Crown Castle Inc., a Delaware corporation ("Crown Castle" or the "Corporation"). From time to time, Crown Castle and the other participants named herein may refer shareholders of the Corporation to such materials reproduced herein, recent articles or other materials.

On May 1, 2024, representatives of Boots Capital gave a presentation to representation Shareholder Services, Inc. regarding Crown Castle (the "ISS Presentation"). A copy of the ISS Presentation was posted to Boots Capital's campaign website at www.RebootCrownCastle.com and is filed herewith as Exhibit 1.

In addition, Boots Capital issued a press release reporting the release of the ISS Presentation, a copy of which is set forth below.

Board Change at Crown Castle is Needed Urgently: Boots Capital Releases Investor Presentation

Details Crown Castle Board's Track Record of Poor Judgement, Resulting in Years of TSR and Stock Price Underperformance, Debt-Fueled Dividend, Mishandled CEO Succession, Loss of Talent, and Operational Missteps

Boots Capital's Nominees Fill the Tower Operating Expertise that is Sorely Missing From and Desperately Needed on CCI's Board

Boots Capital's Nominees are Committed to Working Collaboratively with the Board and Focused on Enhancing Operational Excellence and Unlocking Meaningful Value for all Shareholders

Urges Shareholders to Vote the GOLD Proxy Card "FOR" Boots Capital's Four Nominees and "WITHHOLD" on ALL Crown Castle Nominees

View the Presentation at RebootCrownCastle.com

Houston – May 1, 2024 – Boots Capital Management, LLC ("Boots Capital"), an investment vehicle led by Ted B. Miller, co-founder and former Chief Executive Officer of Crown Castle Inc., (NYSE: CCI) ("Crown Castle") or the "Company"), today released a presentation highlighting why change to Crown Castle's Board of Directors (the "Board") is urgently needed, and detailing how Boots Capital's four nominees, Ted B. Miller, Charles C. Green, David P. Wheeler, and Tripp H. Rice, have the right leadership skills, operating plan, and corporate governance track record to restore value for shareholders and all stakeholders.

Boots Capital encourages all shareholders to view the presentation, which can be found at rebootcrowncastle.com

Mr. Miller stated: "Crown Castle's Board has no one to blame other than themselves for allowing the Company to pursue a fiber acquisition strategy that has cost shareholders more than \$22 billion, for failing to have a proper CEO succession strategy in place, and for presiding over significant relative Total Shareholder Return (TSR) underperformance over 1-, 3-, 5-, 7-, and 10-year periods. Yet, Crown Castle would rather waste substantial additional shareholder resources on a proxy contest and ask for even more time in support of the same directors who have failed so spectacularly for more than a decade.

"If elected, Boots Capital's nominees will give the Crown Castle Board the tools, skills, and a fresh, experienced view for the major turnaround that will benefit all shareholders. We believe that our expertise and plan – finalizing the fiber sale, refocusing the Company on tower efficiency and growth, resetting compensation plans, reviving customer relationships, rebuilding shareholder trust, and invigorating employees – will help reboot Crown Castle and drive significant, long-term value creation."

WE URGE YOU TO VOTE "FOR" ON THE GOLD PROXY CARD TODAY IN SUPPORT OF OUR FOUR HIGHLY-QUALIFIED NOMINEES

We are asking for your support to help us create long-term, sustainable value at Crown Castle. We urge you to protect the value of your investment and vote the GOLD proxy card today. With your vote, we will be one step closer to ensuring Crown Castle is on a better path to creating lasting shareholder value.

Please vote "FOR" Boots Capital's Nominees on the GOLD proxy card TODAY.

You can vote by Internet or by signing and dating the enclosed <u>GOLD</u> proxy card or <u>GOLD</u> voting instruction form and mailing it in the postage paid envelope provided. We urge you NOT to vote using any white proxy card or voting instruction form you receive from Crown Castle. Please discard the white proxy card.

If you have any questions about how to vote your shares, please contact our proxy solicitor, Morrow Sodali, by telephone 1-800-662-5200 or 203-658-9400 or email at Boots@info.morrowsodali.com.

INVESTOR AND MEDIA CONTACTS

Investors:

Morrow Sodali LLC

Paul Schulman/William Dooley/Jonathan Eyl By Phone: 1-800-662-5200 or 203-658-9400 By Email: <u>Boots@info.morrowsodali.com</u>

Media:

Jonathan Gasthalter/Nathaniel Garnick/Grace Cartwright

Gasthalter & Co. By Phone: 212-257-4170

By Email: bootscapital@gasthalter.com

CAUTIONARY STATEMENT REGARDING FORWARD-LOOKING STATEMENTS

The information herein contains "forward-looking statements." Specific forward-looking statements can be identified by the fact that they do not relate strictly to historical or current facts and include, without limitation, words such as "may," "will," "expects," "believes," "anticipates," "plans," "estimates," "projects," "potential," "targets," "forecasts," "seeks," "could," "should" or the negative of such terms or other variations on such terms or comparable terminology. Similarly, statements that describe the Participants' (as defined below) objectives, plans or goals are forward-looking. Forward-looking statements are subject to various risks and uncertainties and assumptions. There can be no assurance that any idea or assumption herein is, or will be proven, correct. If one or more of the risks or uncertainties materialize, or if the underlying assumptions of Boots Capital (as defined below) or any of the other Participants in the proxy solicitation described herein prove to be incorrect, the actual results may vary materially from outcomes indicated by these statements. Accordingly, forward-looking statements should not be regarded as a representation by Boots Capital or the other Participants that the future plans, estimates or expectations contemplated will ever be achieved. You should not rely upon forward-looking statements as a prediction of actual results and actual results may vary materially from what is expressed in or indicated by the forward-looking statements. Except to the extent required by applicable law, neither Boots Capital nor any Participant will undertake and specifically declines any obligation to disclose the results of any revisions that may be made to any projected results or forward-looking statements herein to reflect events or circumstances after the date of such projected results or statements or to reflect the occurrence of anticipated or unanticipated events.

Certain statements and information included herein have been sourced from third parties. Boots Capital and the other Participants do not make any representations regarding the accuracy, completeness or timeliness of such third party statements or information. Except as may be expressly set forth herein, permission to cite such statements or information has neither been sought nor obtained from such third parties. Any such statements or information should not be viewed as an indication of support from such third parties for the views expressed herein.

CERTAIN INFORMATION CONCERNING THE PARTICIPANTS

The participants in the proxy solicitation are Boots Parallel 1, LP, Boots, LP, Boots Capital Management, LLC ("Boots Capital"), Boots GP, LLC, 4M Management Partners, LLC, 4M Investments, LLC, WRCB, L.P., Theodore B. Miller, Jr. and Tripp H. Rice (collectively, the "Boots Parties"); and Charles Campbell Green III and David P. Wheeler (together with Mr. Miller and Mr. Rice, the "Boots Nominees," and together with the Boots Parties, the "Participants").

Boots Capital and the other Participants have filed a definitive proxy statement and accompanying GOLD proxy card (the "Definitive Proxy Statement") with the Securities and Exchange Commission (the "SEC") on April 22, 2024 to be used to solicit proxies for, among other matters, the election of its slate of director nominees at the 2024 annual meeting of stockholders of Crown Castle Inc., a Delaware corporation ("Crown Castle" or the "Corporation").

IMPORTANT INFORMATION AND WHERE TO FIND IT

BOOTS CAPITAL STRONGLY ADVISES ALL STOCKHOLDERS OF CROWN CASTLE TO READ THE DEFINITIVE PROXY STATEMENT, ANY AMENDMENTS OR SUPPLEMENTS TO SUCH DEFINITIVE PROXY STATEMENT, AND OTHER PROXY MATERIALS FILED BY BOOTS CAPITAL AS THEY CONTAIN IMPORTANT INFORMATION. SUCH PROXY MATERIALS ARE AVAILABLE AT NO CHARGE ON THE SEC'S WEBSITE AT WWW.SEC.GOV AND AT BOOTS CAPITAL'S WEBSITE AT WWW.REBOOTCROWNCASTLE.COM. THE DEFINITIVE PROXY STATEMENT AND ACCOMPANYING PROXY CARD WILL BE FURNISHED TO SOME OR ALL OF THE CORPORATION'S STOCKHOLDERS. STOCKHOLDERS MAY ALSO DIRECT A REQUEST TO THE PARTICIPANTS' PROXY SOLICITOR, MORROW SODALI LLC, 430 PARK AVE., 14TH FLOOR, NEW YORK, NEW YORK 10022 (STOCKHOLDERS CAN CALL TOLL-FREE: (800) 662-5200).

Information about the Participants and a description of their direct or indirect interests by security holdings or otherwise can be found in the Definitive Proxy Statement.



Disclaimer

This communication is being furnished to you by Boots Capital Management, LLC (together with its affiliates, "Boots") on a confidential basis and may not be reproduced or used for any other purpose. Your acceptance of this communication from Boots constitutes your agreement to (i) keep confidential all the information contained in this communication, as well as any information derived by you from the information contained in this communication (collectively, the "Confidential Information") and not disclose any such Confidential Information to any other person, (ii) not to use the Confidential Information for purposes of tracing any security, (iii) not copy this communication without the prior written consent of Boots and (iv) promptly return this communication and any copies hereof to Boots, or destroy any electronic copies hereof, in each case subject to any material confidentially requirements. This communication is for discussion and informational purposes only. The views expressed herein represent the opinions of Boots as of the date hereof. Boots reserves the right to change or modify any of its opinions expressed herein at any time and for any reason and expressly disclaims any obligation to correct, update or revise the information contained herein or to otherwise provide any additional materials.

All of the information contained herein is based on or derived from publicly available information with respect to Crown Castle Inc. (the "Company"), including filings made by the Company with the Securities and Exchange Commission ("SEC") and other sources, as well as Boots' enalysis of such publicly available information. Boots has relied upon and assumed, without independent verification, the accuracy and completeness of all data and information available from public sources, and no representation or warranty is made that any such data or information is accurate. Boots recognizes that there may be confidential or otherwise non-public information with respect to the Company that could after the opinions of Boots were such information known. No representation, warranty or undertaking, express or implied, is given as to the reliability, accuracy, fairness or completeness of the information or opinions contained herein, and Boots and each of its directors, managers, partners, officers, employees, representatives, agents and advisors expressly disclaim any liability which may arise from this communication and any errors contained herein and/or omissions here from or from any use of the contents of this communication.

Except for the historical information contained herein, the information and opinions included in this communication constitute forward-looking statements, including estimates and projections prepared with respect to, among other things, the Company's anticipated operating performance, the value of the Company's securities, dekt or any related financial instruments that are based upon or relate to the value of securities of the Company (collectively, "Company Securities"), general economic and market conditions and other future events. You should be aware that all forward-looking statements, estimates and projections are inherently uncertain and subject to significant economic, competitive, and other uncertainties and contingencies and have been included solely for illustrative purposes. Actual results may differ materially from the information contained herein due to reasons that may or may not be foreseeable. There can be no assurance that the Company Securities will trade at the prices that may be implied herein, and there can be no assurance that any opinion or assumption herein is, or will be proven, correct. If one or more of the risks or uncertainties materialize, or if Boots' underlying assumptions prove to be incorrect, the actual results may vary materially from outcomes indicated by any forward-looking statements. Accordingly, forward-looking statements should not be regarded as a representation by Boots that the future plans, estimates or expectations contemplated herein will ever be archived.

©2024 Boots Capital Management, LLC

This communication and any opinions expressed herein should in no way be viewed as advice on the merits of any investment decision with respect to the Company, the Company Securities or any transaction. This communication is not (and may not be construed to be Jegal, tax, investment, fiancial or other advice. Each recipient should consult their own legal coursel and tax and financial advisers as to legal and other matters concerning the information contained herein. This communication does not purport to be all-inclusive or to contain all of the information that may be relevant to an evaluation of the Company, the Company Securities or the matters described herein.

This communication does not constitute (and may not be construed to be) a solicitation or offer by Boots or any of its directors, managers, partners, officers, employees, representatives, advisors or agents to take any action, including to buy or sell any Company Socioties or securities of any other person in any jurisdiction or an offer to sell an interest in funds that may be managed by Boots. This communication does not constitute financial promotion, investment advice or an inducement or encouragement (subject to the terms of any confidentiality agreement between you and Boots) to participate in any product, offering or investment or to enter into any agreement with the recipient. No agreement, commitment, understanding or other legal relationship exists or may be deemed to exist between or among Boots and any other person by virtue of furnishing this communication. No representation or warranty is made that Boots' investment processes or investment objectives will or are likely to be achieved or successful or that Boots' investments will make any profit or will not sustain losses. Past performance is not indicative of future results.

Boots currently beneficially owns and/or has an economic interest in and may in the future beneficially own and/or have an economic interest in, the Company Securities. Boots intends to review its investments in the Company on a continuing basis and depending upon various factors, including without limitation, the Company's financial position and strategic direction, the outcome of any discussions with the Company, overall market conditions, other investment opportunities available to Boots, and the availability of the Company Securities at prices that would make the purchase or sale of the Company Securities desirable, Boots may from time to time (in the open market or in private transactions, including since the inception of Boots' position) buy, selfur over, hedge or otherwise change the form or substance of any of its investments (including the Company Securities) to any degree in any manner permitted by law and expressly disclaims any obligation to notify others of any such changes unless required by law. Boots also reserves the right to take any actions with respect to its investments in the Company as it may deem

Boots has not sought or obtained consent from any third party to use any statements or information contained herein. Any such statements or information should not be viewed as indicating the support of such third party for the views expressed herein. All trademarks and trade names used herein are the exclusive property of their respective owners.

PROJECT BOOTS

Important Information

CERTAIN INFORMATION CONCERNING THE PARTICIPANTS

The participants in the proxy solicitation are Boots Parallel 1, LP, Boots, LP, Boots Capital Management, LLC ("Boots Capital"), Boots GP, LLC, 4M Management Partners, LLC, 4M Investments, LLC, WRCB, L.P., Theodore B. Miller, Jr. and Tripp H. Rice (collectively, the "Boots Parties"); and Charles Campbell Green III and David P. Wheeler (together with Mr. Miller and Mr. Rice, the "Boots Nominees," and together with the Boots Parties, the "Participants").

Boots Capital and the other Participants have filed a definitive proxy statement and accompanying GOLD proxy card (the "Definitive Proxy Statement") with the Securities and Exchange Commission (the "SEC") on April 22, 2024 to be used to solicit proxies for, among other matters, the election of its slate of director nominees at the 2024 annual meeting of stockholders of Crown Castile Inc., a Delaware corporation ("Crown Castile" or the "Corporation"). IMPORTANT INFORMATION AND WHERE TO FIND IT

BOOTS CAPITAL STRONGLY ADVISES ALL STOCKHOLDERS OF CROWN CASTLE TO READ THE DEFINITIVE PROXY STATEMENT, ANY AMENDMENTS OR SUPPLEMENTS TO SUCH DEFINITIVE PROXY STATEMENT, AND OTHER PROXY MATERIALS FILED BY BOOTS CAPITAL AS THEY CONTAIN IMPORTANT INFORMATION. SUCH PROXY MATERIALS ARE AVAILABLE AT NO CHARGE ON THE SEC'S WEBSITE AT WWW.SEC.GOV. AND AT BOOTS CAPITAL'S WEBSITE AT WWW.SEC.GOV. AND AT BOOT

Information about the Participants and a description of their direct or indirect interests by security holdings or otherwise can be found in the Definitive Proxy Statement.

Soliciting Materials Disclaimer

The presentation reflected in this document incorporates certain analysis prepared by Ernst & Young LLP and provided to 4M Investments in support of this Management Plan. E'r's work for 4M Investments was limited to: (1) proposing a financial model structure to assess potential impacts from scenarios and assumptions, as directed by 4M Investments (2) a tax analysis of potential tax implications of Crown Castle's sale of fiber assets; and (3) a market study covering commercial and operational aspects of Crown Castle's tower business. EY did not use any internal information from Crown Castle for its analysis. EY analysis, to the extent incorporated or referenced in this presentation, should not be relied upon for investment advice nor does it constitute due diligence for any potential transaction.

Contents

Wh	Why We're Here and Why It Matters for Shareholders		
7 C	rucial Mistakes: How the Board Got It Wrong	11	
Cro	own Castle Board's Strategic Direction	44	
Boo	ots Operational & Governance Excellence	55	
Exe	Executive Summary of Boots Plan		
Cor	nclusion	87	
App	Appendix		
	Boots' Plan Detail - Fiber/Small Cells	90	
	Boots Plan Detail: Towerco	100	
	Shareholder Value Implications	108	

Crown Castle Needs Change to Drive Shareholder Value

- Crown Castle began life as an innovative, lean and entrepreneurial company that was creating an entire new industry and is one of the most important infrastructure companies in the US today. But Crown Castle is guided by a Board with demonstrably poor judgement
- The stock has significantly underperformed its direct peers for a decade straight and is run with high costs, high management turnover and poor corporate governance
- Crown Castle today is a broken company: \$22bn fiber investment with disappointing returns; operational confusion and poor operating metrics; dividend
 fueled with debt; squandered shareholder trust and lost employee morale
- · While the Company has taken some positive steps, there is clearly still the need for substantial Board change
 - · The process to search for and appoint a new CEO laid bare the Board's lack of a succession plan
 - · The absence of relevant skillsets on the Board to support the new CEO
 - . Two new board members appointed in a cooperation agreement with Elliott that was restructured twice after we raised concerns
 - · The review of the sale of the fiber division that will make apparent the Board's poor judgment in investments
- Boots Capital, led by the co-founder of Crown Castle, Ted B. Miller, is advocating to contribute directly to the reboot of Crown Castle. We are not
 seeking control we just have a plan: finalizing the fiber sale, refocusing the company on tower efficiency and growth, resetting compensation plans,
 reviving customer relationships, rebuilding shareholder trust, and invigorating employees
- · Boots' nominees give the Board the tools, skills and a fresh, experienced view for the major turnaround that will benefit all shareholders



The CCI Board has consistently made poor decisions for the last decade and shareholders paid the price

7

How Boots Drives Change That Will Build Value for Shareholders

Corporate strategy / Capital allocation / Corporate Finance CEO mentorship and subject-matter detail, built from the depth of our tower experience

Rebuilding investor relationships and trust

Seven months of intense study to help complete a Fiber transaction

Specific knowledge of new technologies and workflow digitization

50+ year Telecom industry global contacts to support build-out of management team

Extensive board-level compensation plan experience

The passion and care of a co-founder who is invested in the long-term success for all shareholders

•

Skills and Expertise to Support Both Fiber Sale and Go-Forward Tower Strategy

Boots: Highly Qualified, Towers Experience, Results Oriented



Ted Miller

President, 4M Investments

- Co-Founder, previous Chairman and CEO of Crown Castle International Corp. (1994 – 2002)
- Former Airgas/Air Products Director through sale to Air Liquide (2010 2016)
- Former ACS Director through sale to Xerox (2008 2010)
- Founder & previous owner of Intercomp Technologies, a BPO founded in Eastern Europe in 1994 and sold to Elbrus Capital in 2013
- Founder and Executive Chairman of M7 Aerospace from 2003 until sale to Elbit Systems in 2011
- Founder and Executive Chairman of Visual Intelligence focused on digital twins of telecom infrastructure (2003 – Present)
- Investor, Board Member of PowerX (2022 Present)
- Advisor to the Autonomy Institute (2020 Present)

©2024 Boots Capital Management, LLC



Chuck Green

Founding Partner, Greenseas DWC LLC

- Former CFO & EVP of Crown Castle (1997-2002)
- Former Exec. Chair, CEO and Co-Founder of Helios Towers Africa LLP (2009-2017)
- Former Independent Member, Supervisory Board, Vantage Towers (2021-2023)
- Co-Founder of Helios Towers Nigeria, the first independent TowerCo in Africa (2005-2014)
- Former NED and Senior Advisor, Edotco, largest TowerCo in S. Asia (2013-2021)
- · Shareholder, Strategic Advisor and NED of PowerX (2022-Present)
- NED & Senior Advisor, Pinnacle Towers Pte Ltd, (2021-Present)
- Over 50 years experience in asset management, property, Oil & Gas and talegome.
- 26 years executive experience in the tower industry, including 22 sale/leaseback transactions in 15 countries on four continents

Boots: Highly Qualified, Towers Experience, Results Oriented



Tripp Rice

Partner, 4M Investments

- 18 year focus on investment valuation, due diligence, portfolio company management experience, telecom operations, and global defense logistics
- · 10 years of Global towerco/telecom valuation and due diligence experience
- President, CFO and Board Member of Visual Intelligence (2016 Present)
- President, CFO and Board Member of 4M HR Logistics (2014 Present)
- Partner, 4M Investments, a family office with substantial investments across the capital structure in telecom, real estate and public and private companies (2014 – Present)
- · Advisory Board Member of PowerX, a telecom Al company (2023 Present)
- Former Associate, Wellspring Capital Management, completing over \$200mm of acquisitions and oversaw companies with revenues in excess of \$1bn
- Former Bear Stearns Investment Banking Analyst in Leveraged Finance/Financial Sponsors Group, completing over \$5bn of financial commitments on behalf of the firm

©2024 Boots Capital Management, LLC



David Wheeler

Principal, Markham Capital

- · Over 45 years of investment banking experience
- · Founder, EMEA TMT groups for JP Morgan, Lehman Brothers and Credit Suisse
- Senior Advisor to Committed Capital Ltd, a development and growth capital investment fund, (2013 – Present)
- · Board Member of DK Group NV (2007 Present)
- Served in various capacities at Credit Suisse/Credit Suisse First Boston from 1996 to 2023, including as Co-Chairman of the European Investment Banking Committee (2006 – 2023)
- Board Member and Chairman of the Compensation Committee of Miniweb Interactive Ltd (2007 – 2011)
- Vice Chairman and Board Member of European Competitive Telecommunications Association (2002 – 2005)
- . Board Member of Deutsche Telekom Mobile Netherlands in 2001
- Senior Advisor Chairman to Bartons Family Capital (2022 2023)
- Lead Independent Director, Orbit Showtime Networks (2009 2018)
- Member of Bowdoin College Board of Trustees for 20 years including serving as Vice Chair
 of the Board and Chair of the Development and Governance Committees

Boots (Industry Leaders)

- Bring Tower industry operational and execution expertise to help CEO and management team execute
- Contribute knowledge base of technologies specific to the tower industry workflow
- Have passion and credibility to stabilize and turnaround dysfunctional employee and executive rapids.
- Will rework compensation and incentive structures for management and employees
- Leverage extensive balance sheet and capital markets experience
- Conducted seven months of study around the fiber asset and dialogue with largest shareholders
- · Acute understanding of global tower industry

Elliott (Activist)

- Fiber knowledge by ownership of Windstream
- · Capital markets expertise and understanding
- · Macro economic perspective
- · Individual securities trading
- · Balance sheet and capital markets expertise
- A pragmatic focus on shorter-term performance

CCI Directors & Management

- · Historical perspective
- Institutional knowledge
- · New CEO with fresh perspective

0

Boots is the missing piece to revive Crown Castle

7 Crucial Mistakes: How the Board Got It Wrong

Value Destruction

Significant relative Total Shareholder Return (TSR) underperformance for 1, 3, 5, 7, and 10-year periods

Capital Misallocation

Spent over \$22bn on a fiber strategy that has not earned back its own cost of capital, while rivals focused elsewhere and prospered

Debt-Fueled Dividend

Significant investments in Fiber, combined with consistent dividend increases have forced the Company to fund its dividend with debt

Execution Failures

Jeopardized relationship with major customer DISH with a failed lawsuit; Closed and reopened Pennsylvania facility in less than two-months; Poor cost structure when benchmarked against direct peers

Poor Corporate Governance

Decade-plus failure to link compensation to ROIC metrics; Failed CEO succession planning; Presently paying new CEO, resigned CEO, and interim CEO; Signed a "cooperation agreement" with Elliott that was challenged in Delaware Court, which the Company clawed back after a Boots challenge; Rolled back by-law in 2023 after an Elliott challenge; Contrary to Delaware Court directives, expanded the Board in the late-stages of a proxy contest and subsequently reversed course following court scrutiny

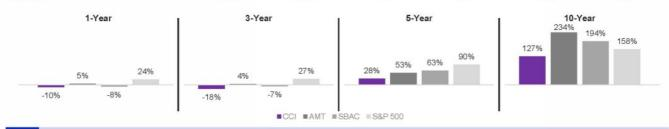
Squandered Human Capital

Massive executive turnover; Wasted company culture and employee morale

Sham Engagement

Ignored months of Boots outreach in 2023; Refused to seek details of Boots plan, sign an NDA to receive the balance of Boots' findings/analysis or spend meaningful time with Boots nominees when discussion finally commenced; Never responded to Boots' settlement offer

Absolute TSR Performance	1-Year	2-Year	3-Year	5-Year	7-year	10-Year
CCI	(10%)	(39%)	(18%)	28%	73%	127%
AMT	5%	(22%)	4%	53%	139%	234%
SBAC	(8%)	(33%)	(7%)	63%	156%	194%
S&P 500	24%	0.08%	27%	90%	113%	158%



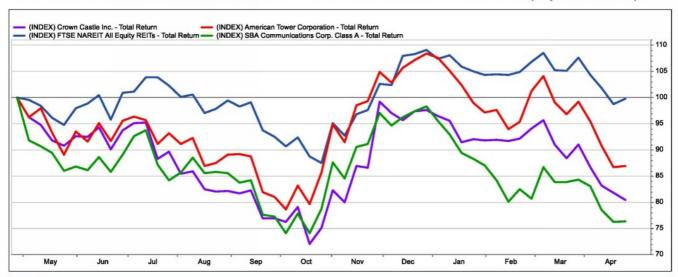
CCI has

CCI has underperformed its peers and the market across a 10-, 7-, 5-, 3-, 2- and 1-year period

©2024 Boots Capital Management, LLC

Source: FactSet. Data as of December 31, 2023.

1 Year Relative Total Return vs. Peers and NAREIT (April 2024)

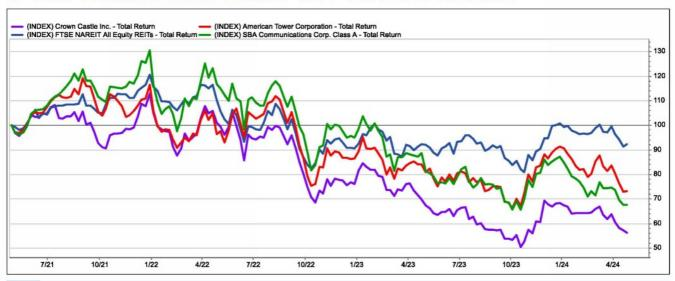


©2024 Boots Capital Management, LLC

Source: FactSet. Data as of April 26, 2024.

Over the last year, Crown Castle has Lagged AMT and the NAREIT Index

3 Year Relative Total Return vs. Peers and NAREIT



©2024 Boots Capital Management, LLC

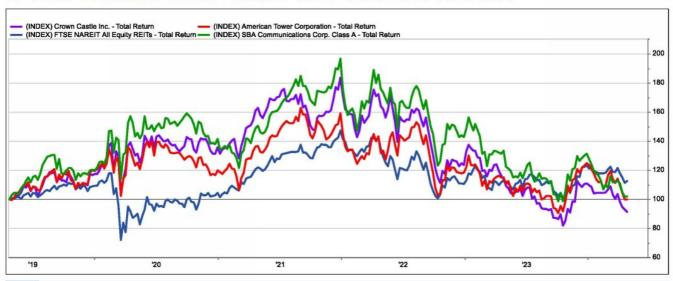
Over the last 3 years, Crown Castle has Lagged AMT, SBAC and the NAREIT Index

Source: FactSet. Data as of April 26, 2024.

PROJECT BOOTS

PROJECT BOOTS

5 Year Relative Total Return vs. Peers and NAREIT



0

Over the last 5 years, Crown Castle has Lagged AMT, SBAC and the NAREIT Index

©2024 Boots Capital Management, LLC

Source: FactSet. Data as of April 26, 2024.

Crown Castle's Underperformance Across Director Tenures

CCI's Relative TSR Performance

Directors	Tenure	AMT	SBAC
P. Robert Bartolo (2014)	10.2 years	(44%)	(28%)
Cindy Christy (2007)	16.7 years	(43%)	(53%)
Ari Q. Fitzgerald (2002)	21.7 years	(35%)	(54%)
Andrea J. Goldsmith (2018)	6.2 years	(56%)	(37%)
Anthony J. Melone (2015)	8.9 years	(46%)	(28%)
2020 Directors (including Tammy K. Jones, Matthew Thornton, III, Kevin A. Stephens)	3.4 years	(542%)	(153%)
Kevin T. Kabat (2023)	0.7 years	(36%)	(21%)

Source: FactSet. Tammy K. Jones and Matthew Thornton, III joined the Board on November 6, 2020, Kevin A Stephens Joined the Board on December 1, 2020. Data for the 2020 directors are as of December 31, 2021, and hearinging on December 31, 2020.

•

Significant underperformance relative to peers across director tenures

©2024 Boots Capital Management, LLC

Red box indicates that Boots recommends shareholders vote to "WITHHOLD" against Bartolo, Christy, Fitzgerald and Kabat on the Gold proxy card

Source: FactSet. Data as of December 31, 2023.

ECT BOOTS

Crown Castle's Roster of Underperformers

Incumbents

Bartolo: Portfolio Manager

- · Board Chair of CCI (2007-Present)
- Portfolio Manager in the U.S. Equity Division of T. Rowe Price (2005-2014)
- Analyzed and recommended companies in the telecommunications and related industries for T. Rowe Price (2002-2007)
- Co-managed Media and Telecom Fund of T. Rowe Price (2005-2007)

Christy: President of Consumer Tech Company

- · Director of CCI (2007-Present)
- · President of Asurion Corporation (2014-Present)
- · COO of Asurion Corporation (2014-2017)
- · President-Americas of Asurion Corporation (2012-2014)

Fitzgerald: Global Regulatory Attorney at Hogan Lovells

- · Director of CCI (2002-Present)
- · Partner, Hogan Lovells (2001-Present)
- · Leads the firm's communications, internet, and media practice

Kabat: Financial Services Executive

- Director Since 2023
- · CEO at Fifth Third Bank, a financial services company
- Director at NiSouce Inc., Unum Group, AlTi Global Inc., E*TRADE Financial Corporation
- During his tenure as Director at Fifth Third Bancorp the bank's TSR ranked 8th out of its 12-company peer set

- Poor TSF
- Poor Governance Decisions
- Poor Capital Allocation Decisions: Fiber
- Poor Strategic Decisions: Boots Engagement
- · No CEO Succession Plan
- Paying 3 Executives Simultaneously for CEO Role
- · Entrenched Behavior
- No Tower Company Executive Experience
- · Long Tenure (Bartolo, Christy, Fitzgerald)

Crown Castle's Failed Fiber Investment Strategy

Fiber Investments:

Invested \$22bn beginning in 2012 and projected to spend \$1.4bn in 2024

Boots analysis indicates the \$22bn is now worth approximately \$12.5bn

Paid high premiums - average multiple paid 15x

Largest single acquisition: Lightower in 2017 for \$7 billion (14x)

Average multiple paid by competitor, Zayo, 9x

Fiber performance transparency has been limited – especially prior to 2020

Produced cash yield on invested capital of 7.3%, while its own weighted-average cost of capital is 7.8%

The Company's Fiber market cohort analysis further shows underwhelming returns in the two largest markets that the Company highlights as successes:

- Los Angeles: \$1.7bn investment; initial acquisition yield 5.6%; cash yield: 7.6%
- Philadelphia: \$900mm investment; initial acquisition yield 9.6%; cash yield: 8.5%

Fiber capex has equaled 75% of overall Company capex during the last five years

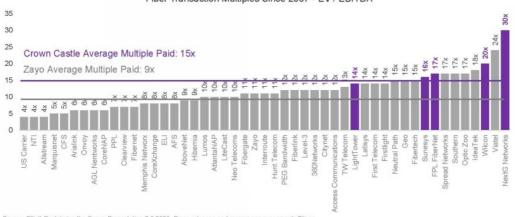


CCI has spent a decade overpaying for and undermanaging the Fiber assets

Crown Castle Persistently Overpaid for Fiber Assets

Elliott Highlighted this Concern in 2020

Fiber Transaction Multiples Since 2007 - EV / EBITDA



"The multiples are interesting. Crown's entry into the fiber space clearly has caused an increase in the multiples. If you look at the starting FPL, and then at Wilcon, and then ultimately with Lightower. It's hard to say they're not right or fair. It's just - it requires a different level of conviction and comfort that those core business are going to continue to grow at the rates they've been growing at the time they were acquired."

CFO Matt Steinfort, Zayo October 2017

Source: Elliott Reclaiming the Crown Presentation 7.6.2020. Press releases and merger anno

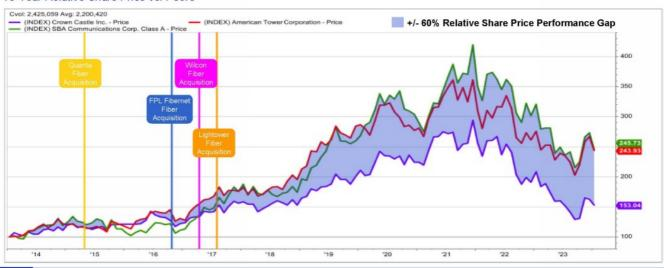
Note: Multiples are pre-synergies and reflect LOA EBITDA where available. Where LQA EBITDA is not available, multiples reflect expected EBITDA contribution at the time of acquisition, except for Fibertech which reflects target's last fiscal year EBITDA prior to deal announcement. Average multiple paid represents cumulative spend as a multiple of cumulative EBITDA acquired..

•

Crown Castle has paid among the highest multiples for its fiber acquisitions across the 50+ fiber M&A transactions since 2007.

Fiber Acquisitions Dislocated CCI Performance From Peers

10-Year Relative Share Price vs. Peers



Shares of Crown Castle have underperformed peers by +/- 60% due to Fiber Acquisitions

©2024 Boots Capital Management, LLC

Source: EastSet Data as of January 25, 203

PROJECT BOOTS

Crown Castle's Board: Slow to Understand, Slow to Act



2017

As has been our view over the past several years, we see the ownership of deep, dense fiber in top metro markets as a competitive advantage in facilitating small cell deployments in a cost-effective and timely manner."

Jay Brown, Former Crown Castle CEO and current Executive Consultant (CCI Q2 2017 Earnings Call Transcript)

1

10 YEARS and \$22 BILLION - the Board has done a 180 and reached the following conclusion:





2024

There's many small cell companies that operate without a Fiber Company, enterprise Fiber Company such as ours, so part of the review, one of the learnings that those businesses can be separated out. And so that increases our alternatives and informs our view as we progress through the strategic review."

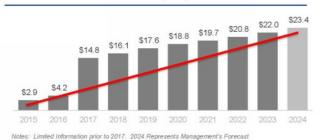
Rob Bartolo, Crown Castle Chairman (CCI Q1 2024 Earnings Call Transcript) Despite these expensive learnings, Crown Castle's 2024 Fiber / small cell capex estimate is \$1.4bn of additional investment

©2024 Boots Capital Management, LLC

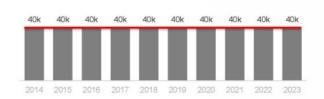
TOOR TORI DOOR

Investing in Fiber at the Cost of the Tower Business

Cumulative Fiber Investment (\$bn)



Total Tower Count (thousands)



Fiber Acquisitions



2015 \$1.0bn, 16x EBITDA FBERNET*

Salarara Salarara

2017

2017 \$1.5bn, 17x EBITDA WILCON

2017 \$600mm, 20x EBITDA fightower retworks

2017 \$7.1bn, 14x EBITDA



Board invested \$22bn in fiber at premium valuations while CCI's tower-business investment stagnated

Crown Castle Towers Stagnated — While Rivals Capitalized Shockingly, Crown Castle Has Missed an Opportunity to Double its Tower Count and Add ~\$1.3bn Tower Cash Flow

US Private Tower Owners	#Sites	Tower Cash Flow		
Vertical Bridge	5,000	\$325mm		
Diamond	3,000	\$125mm		
US Cellular	4,000	\$100mm		
Everest Infrastructure Partners	1,500	\$50mm		
Octagon/K2 (Peppertree)	1,500	\$50mm		
Palistar	1,500	\$50mm		
Phoenix (US only)	1,000	\$40mm		
TowerCo	1,000	\$40mm		
Tillman	1,500	\$25mm		
Others (Incl V2W, TMO)	5,000	\$100mm		
Total YE 2023	25,000	\$905mm		
2015 Verizon Towers	11,000	\$400mm		
Total Missed Opportunity	36,000	\$1,305mm		

"Tower "Kids" Hanging Outside the Publics Deserve Some Attention

- · We had an interesting conversation with one of the private tower companies' CEOs who had a thesis that is worth calling out. It was as follows: There are eight other players not in the public arena who have EACH raised over \$1B in capital and, if some of these were to join hands, they would become a (very real) player in the industry
- · The point was simple: These "kids" should not be ignored or left out of the party as they together generate some meaningful Tower Cash Flow ("TCF")
- . Who are these "kids"? In alphabetical order: Diamond, Everest Infrastructure, Palistar, Peppertree (and their many "kids"...), Phoenix Towers, Tillman, TowerCo and Vertical Bridge
- While my guess is that many (most?) of these companies do not want to be public companies, the takeaway is that, combined, these companies are <u>likely generating over</u> \$1B in TCF. So... in NO way should they be excluded from the tower party!"

Greenhill

Crown Castle has missed out on ~\$1.3bn of newly created Tower Cash Flow

Source: Boots Estimates

As CCI Pursued Its Misadventure, Rivals Grew and Prospered

"The fiber business isn't a bad business. It's a great business. It's just not the tower business. And we are very clear, at American Tower, we want to be a tower business. We focus on being a tower business. We want to be the best tower business we can possibly be. We want to be the best tower business in the U.S...and we don't see the need to actually add fiber to be a good tower business."

Steven Marshall, American Tower, August 2017

"We continue to be focused on macro sites... I mean, you used the word small cells, but really what small cells is, is fiber. And our shareholders want us to be a tower company, so we are very much focused on that. We will continue to look at exclusive pieces of real property where we might have some advantages that could lead to small cells, but to move into the fiber business is not something that we're pursuing today."

CEO, Jeffrey Stoops, SBA Communications, May 2017

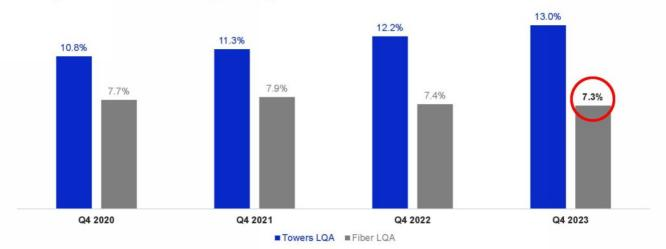
"The issue for us has always been the relative return of a U.S. small cell opportunity versus our ability to deploy capital primarily on the macro side in international markets. And when we've looked at that historically, the international opportunities have tended to present a more attractive and more compelling return opportunity, and that's guided our capital deployment decisions."

Senior Director of Investor Relations, American Tower, May 2018



Crown Castle's competitors have known for years that reinvestment in Towers offers superior returns to investments in Fiber

Fiber Has Destroyed Value – Failing to Exceed WACC Fiber-Segment Cash Yield on Invested Capital as Reported



0

CCI has continued to invest in fiber despite returns that don't exceed its WACC of 7.6%

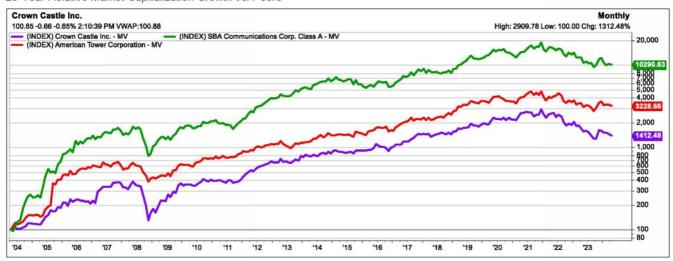
©2024 Boots Capital Management, LLC

Source for weighted-average cost of capital: FactSet...

PROJECT BOOTS

The Board's Bad Choices Shredded Shareholder Value

20-Year Relative Market Capitalization Growth vs. Peers



0

Over 20 years, AMT's and SBAC's market cap growth is more than 2x and 7x that of Crown Castle's

©2024 Boots Capital Management, LLC

Source: FactSet. Data as of April 5, 2024.

Capital Mismanagement Results in Debt Funded Dividend

(\$ in thousands)	2019	2020	2021	2022	2023	2024E
AFFO	\$2,375	\$2,878	\$3,014	\$3,201	\$3,277	\$3,009
Discretionary Capex	1,934	1,538	1,143	1,215	1,341	1,579
AFFO less Discretionary Capex	441	1,340	1,871	1,986	1,936	1,430
Dividend Payout	1,912	2,105	2,373	2,602	2,723	2,723
Excess Payout	\$1,471	\$765	\$502	\$616	\$787	\$1,293
Payout Ratios						
Dividend / AFFO (Pre Discretionary Capex)	81%	73%	79%	81%	83%	90%
Dividend / AFFO (Less Disc Capex)	434%	157%	127%	131%	141%	190%
	\$19,789	\$21,088	\$22,546	\$23,948	\$25,578	\$26,520
Net Debt (Incl Sublease)	910,700	411,1000				

\$4,141

\$7,316

Total Excess Payout 2019 - 2023 (5 Year)

Incremental Net Debt 2019 - 2023 (5 Year)

Credit Rating Concerns: On April 23, 2024, Fitch revised CCI's rating outlook from stable to negative

AFFO less discretionary capex does not cover dividend commitments. Dividend increases should be a prime objective for a REIT. But the Board made major strategic errors as it repeatedly increased the dividend over time, relying on debt.

In attempting to placate shareholders - without making hard decisions about allocation into fiber and small cells - the Board bought time and ultimately destroyed value. And the rise in interest rates makes such debt more costly over the long-term.

This is particularly concerning given the Company's 5.6% debt issuance in December 2023, when the fixed rate cost of debt is

0

From 2019 to 2023 the Company has increased its dividend annually, requiring at least \$4bn of incremental debt. This represents over 55% of CCI's debt increase over the last 5 years.

PROJECT BOOTS

Three Examples of Board Level-Failures in the Last 12 Months

Dish Wireless Lawsuit:

- Crown Castle's tower business is overwhelmingly tied to the four wireless carriers in the United States: AT&T, T-Mobile, Verizon and Dish
- This customer concentration places an acute focus on maintaining a healthy relationship, given the critical importance of each customer to the financial performance of Crown Castle
- The Crown Castle relationship with Dish is governed by a 30year MLA covering 20,000 cell tower sites
- With this backdrop, it was highly unusual for the Company to take the step of filing a lawsuit against one of these four critical customers, Dish, jeopardizing these key relationships
- We believe it is a failure of leadership to take this extraordinary step and not successfully address the issue with the customer privately
- Crown Castle ultimately lost the lawsuit in April 2024, which centered around the use of of space required for Dish's equipment – for further background see here

Canonsburg, Pennsylvania Campus:

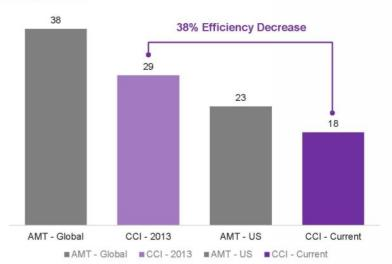
- In October 2023, the Board oversaw the shutdown of the Company's 1,000+ employee Canonsburg, Pennsylvania campus
- · This caused significant turmoil for the employee base
- The Canonsburg campus had been a mainstay of Crown Castle for over two decades
- The Company reversed its decision less than two months later, causing confusion and resentment among employees and families

Ground Lease Divestiture:

- In 2023, according to press reports, the Company began a process to explore sale-lease-back transactions for the ground interests underneath Crown Castle's cell towers. Link here.
- Presumably, this was done to fund cash requirements driven by high level of fiber capex
- The sale of these ground interests is akin to selling the land underneath one's house and potentially results in Crown Castle losing control of its cell towers

Towers per Employee Inefficiencies

- CCI's tower operation has become less efficient as shown by the number of towers managed per employee.
- Despite technological advances, CCI increased headcount and became less efficient
- In 2013, CCI operated 29 towers per employee with a 40k tower count
- Adjusting for the recent layoffs, CCI still only manages
 18 towers per employee with a 40k tower count
- This represents a 38% decrease in efficiency, at a time when technological advances in maintenance, planning and power should be increasing efficiency
- Moreover, CCI lags AMT US operations at 23 towers per employee (lags AMT Global at 38 towers per employee)



0

CCI has allowed its employee count to grow beyond peer and historical Company averages

©2024 Boots Capital Management, LLC

Towers per employee is calculated based on tower-segment employment, accounting for latest RIFs.

An Entrenched Board: A History of Recent Distressing Actions

"Acting in Concert" Bylaw (December 2023)	Elliott challenged the Board over an "Acting-in-Concert By-Law" that restricted shareholders' ability to talk to each other – in the last six months similar bylaws had been struck by the Delaware Court Outcome: The Board reversed itself and amended the bylaws					
,,						
Cooperation Agreement – Amendments	Boots challenged the Board over its cooperation agreement with Elliott, which in their view precluded new director nominees and forced directors to vote a certain way					
(March 2024)	Under Delaware Court Scrutiny : <u>The Board reversed itself</u> and amended the cooperation agreement significantly					
Cooperation Agreement- Elliott Waiver	The Court continued expedition regarding the cooperation agreement provision requiring the Company recommend the Elliott directors at the upcoming annual meeting					
(March 2024)	Under Delaware Court Scrutiny: The Board reversed itself and Elliott waived the recommendation provision					
Board Expansion	Boots challenged the Board's effort to change the size of the Board to 13 from 12 directors in the middle of a					
(April 2024)	proxy contest Under Delaware Court Scrutiny: The Board reversed itself and changed the slate back to 12					
	officer belaware court octulity. The board reversed itself and changed the state back to 12					



The Board's actions failed to withstand scrutiny from shareholders or the court

What the Delaware Chancery Court Has to Say

"

There's a lot of things that happen that maybe shouldn't happen, or people don't sue over. And then, when there's actually a lawsuit, people find out it shouldn't have been happening. Again, the idea that everybody out there is rolling around in the gutter and gouging people's eyes out, and therefore we ought to be happy with that type of behavior, isn't always something that goes a long way with me."

> Vice Chancellor Travis J. Laster (Case: 2024-0176-JTL; April 15th Hearing)

When we get to the issue of irreparable harm, I do think there's irreparable harm from the changing of the rules. This is a proxy contest that's gone forward under a particular set of rules and a particular framework. That was an election for 4 of 12. We do have a midstream change."

> Vice Chancellor Travis J. Laster (Case: 2024-0176-JTL; April 15th Hearing)

Recent Governance Failures By Director

12/12	Directors elected to engage in a proxy fight rather than collaborate with Boots for the benefit of all shareholders	Bartolo	Christy	Fitzgerald	Melone	Goldsmith	Jones	Thornton	Stephens	Kabat	Genrich	Patel	Singer
12/12	Directors oversaw the extreme action to sue Dish, a major CCI customer, and the Company lost the lawsuit	Bartolo	Christy	Fitzgerald	Melone	Goldsmith	Jones	Thornton	Stephens	Kabat	Genrich	Patel	Singer
9/12	Directors rushed into the Elliott Cooperation Agreement	Bartolo	Christy	Fitzgerald	Melone	Goldsmith	Jones	Thornton	Stephens	Kabat			
9/12	Directors mismanaged CEO succession, resulting in four-month replacement process and the company paying for three CEOs today	Bartolo	Christy	Fitzgerald	Melone	Goldsmith	Jones	Thornton .	Stephens	Kabat			
9/12	Directors oversaw the Canonsburg, PA campus shut down, only to reverse its decision two-months later	Bartolo	Christy	Fitzgerald	Melone	Goldsmith	Jones	Thornton	Stephens	Kabat			
9/12	Directors failed to promptly introduce ROIC pegged Executive compensation	Bartolo	Christy	Fitzgerald	Melone	Goldsmith	Jones	Thornton	Stephens				
8/12	Directors repeatedly raised the dividend relying on debt to fund it, without improving either Fiber returns or reducing capex spend	Bartolo	Christy	Fitzgerald	Melone	Goldsmith	Jones	Thornton	Stephens				
4/12	Directors responsible for largest fiber acquisitions and investments	Bartolo	Christy	Fitzgerald	Melone								

Crown Castle Directors have a long history of poor decision making on governance and fiber topics

Board Failed to Implement Compensation Accountability

The Company operated without ROIC as a metric for executive compensation despite \$22bn of Fiber capital investments by the Company during past 10 years

As a result, Named Executive
Officers (NEOs) enriched
themselves as stock price
went up during era of
historically low interest rates,
not due to return on
shareholder invested capital

With no ROIC metric in place, Board's capital management was not properly aligned with shareholders' best interests. Only following three activist approaches (Elliott 2020, Elliott 2023 and Boots 2023) was ROIC finally included as a metric for executive compensation in the 2024 proxy

Unfortunately, this change comes after the Company has paid out large sums to the architects of the failed FIBER strategy, including current and former Board members, as well as executives that have since departed:

- Ben Moreland (Former CEO): \$76.7mm of compensation over tenure
- Jay Brown (Former CEO): \$101.2mm of compensation over tenure; still compensated as an Executive Advisor



The Board failed to properly align executive compensation to shareholder returns

A Mismanaged and Expensive CEO Succession

Failed Leadership Transition Resulting in Egregious Overpayment to 3 CEOs Today

	Jay Brown (Former CEO)	Tony Melone (Former Interim CEO)	Steven Moskowitz (New CEO)
Title	Executive Advisor	Special Advisor	CEO
Annualized Salary	\$1,060,000	\$3,180,000	\$900,000
Monthly Salary	\$88,333	\$265,000	\$75,000
Restricted Stock Units (RSUs)		RSUs valued at ~\$4,330,000 vested for ~4 months of work	Annual RSUs of ~\$12,300,000 Sign-On RSUs of ~\$2,400,000

- · One of the most fundamental responsibilities of a Board is succession planning
- Unfortunately, this Board did not have a succession plan in place when former CEO, Jay Brown, abruptly retired in December 2023
- As a result, with the Company's leadership in jeopardy, the Board was forced to appoint director Tony Melone as interim CEO at great cost to shareholders, including ~\$4,330,000 in RSUs which vested after ~4 months of work
- In addition, the mismanagement of the CEO succession has resulted in the Company now paying Executive salaries to Jay Brown (as "Executive Advisor"), Tony Melone (as "Special Advisor") and Steven Moskowitz (as newly appointed CEO)



Failed CEO succession resulted in CCI paying 3 CEO level compensation packages today

Board Dereliction: Mass Executive Turnover

Since 2015	15+ Fiber executives have departed				
August 2021	EVP/COO Towers (Robert Ackerman) resigns				
August 2023	EVP/COO Towers (Cathy Piche) resigns				
October 2023	CFO (Dan Schlanger) resigns				
October 2023	Pennsylvania Campus Shut Down Announcement / About Face (1,000+ EEs)				
December 2023	Pennsylvania Campus Shut Down reversed				
December 2023	CEO (Jay Brown) abruptly resigns				
	 No CEO succession plan – Board failed in essential duty and left the Company without clear leadership and direction at executive level 				
	Board member (Tony Melone) required to serve as Interim CEO				
	Director, former CEO / CFO, Vice Chairman (Ben Moreland) resigns from BOD (longest tenured member)				
	Director (Maria Pope) resigns from BOD (~ 5-month Board tenure)				
January 2024	CFO (Dan Schlanger) is rehired				
April 2024	VP of Investor Relations and Capital Markets (Chris Hickman) leaves Company in the late stages of a proxy contest				



There has been consistent turnover at the executive level leaving the Company in a state of uncertain leadership

Poor, Performative Engagement With the Boots Team

- We began our work in August 2023, when the Company was publicly committed to Fiber. Our approach was to compel the Company to sell the asset by bringing strong market interest
- As co-founder of the Company, Mr. Miller and the rest of the Boots team were primarily interested in driving shareholder value and, as such, the Boots team constructed a productive, respectful and friendly approach
- Mr. Miller reached out to Crown Castle Chairman Rob Bartolo, five times between August and December 2023 and received no response. It was not until December 21, one day after Crown Castle entered into the cooperation agreement with Elliott, that Mr. Bartolo replied
- Mr. Bartolo's behavior, at that critical moment, demonstrated bias by signing a restrictive agreement with an activist hedge fund
- Elliott's arrival appeared to complicate the Board's response; given that it
 entered into the agreement mere weeks before the nomination window for
 shareholder proposals opened, and the "cooperation agreement" all but
 disqualified Boots nominees and the Boots plan from the start
- · Despite successfully compelling the Company to claw back the cooperation

- agreement and even agreeing with the Company to a "fresh look" review of our nominees, the Board would not meaningfully engage with the Boots team
- The Board's lack of sincerity is best captured in the Board's recommendation, which states, "Boots nominees [which include the Company's cofounder and founding CFO] do not possess the relevant expertise and experience" (Crown Castle 2.20.24 press release)
- Furthermore, the Board provided no response or counter to Mr. Miller's offer to settle for two Board seats and forego the Executive Chairman role
- In sum, the Company has resolved to take up lengthy, costly litigation and proxy fight, and build an entirely redundant fiber plan, instead of working alongside the Boots team, whom it acknowledge it is aligned with in principle. The bill for this arrogance will be at least ~\$14.7mm to shareholders according to the Company's proxy statement



We are confused by the lack of meaningful engagement and excessive costs incurred to rebuff the Boots team given the overall alignment between the parties

ROJECT BOOTS

Negligent Examination of the Boots Plan

- While Crown Castle has met with Boots, the Board has not meaningfully explored or attempted to understand our plan and vision
- Further, the Board has rejected our numerous requests to share the full suite of our diligence and analysis under the
 protection of an NDA. There is a big difference between a substantive review and a series of "check the box
 meetings" conducted to fit a defensive narrative presuming a proxy contest
- In January, the CCI Board offered for Boots to present its Strategic Plan but only after the nomination window for directors had passed. Only after we insisted otherwise did the CCI board acquiesce. Nonetheless, during the January 30 presentation, the Board asked few questions
- · After the Boots team concluded its presentation, Boots offered the Board access to its full analysis. The Board declined
- It was not until March 15, six weeks after Boot's presentation, that the CCI board demonstrated any interest in our Strategic Plan, asking only a few questions via letters. We provided as much information as reasonable and offered to enter into an NDA to share the balance of our findings, to which the Board did not respond



The Board was presented with an opportunity to strengthen the Company and increase the share price by 30+% but refused to enter into a customary NDA to conduct due diligence

ROJECT BOOTS

Crown Castle's Board - No Intention to Compromise

- As part of "Fresh Look" review, Ted Miller called Rob Bartolo on March 14th to initiate a principal-to-principal discussion attempting to reach an amicable solution
- Mr. Miller requested an in-person meeting with Mr. Bartolo at the location of Mr. Bartolo's choosing. Bartolo asked to meet at a Peet's Coffee Shop near his home in San Diego
- · On March 19th Mr. Miller flew from Houston, CCI's headquarters, to San Diego to meet with Mr. Bartolo
- At this contest's only face-to-face meeting, Mr. Bartolo indicated to Mr. Miller that he felt Boots was asking for too much, focusing on the Executive Chairman role
- · Not once throughout this process has the Board asked for a meeting with the Boots team
- · Mr. Miller offered to concede on Executive Chairman, drop the litigation and appoint only two Boots Directors to end the proxy fight
- · Mr. Bartolo said he would review the offer with the Board
- · Boots never received a response to this settlement proposal
- On April 29, having not heard from the Company in the two weeks following the appointment of new CEO Steven Moskowitz, we reached out to the Company to facilitate an introduction. At this meeting, the Boots team reiterated its earlier settlement proposal of two Boots directors, which the Company rejected



Ted Miller to Rob Bartolo - "The biggest human frailty is the inability to communicate."

...

Boots Settlement Proposal: No Executive Chairman; Two Seats

Boots Settlement Proposal

1. No Executive Chairman	Eliminate Cooperation Agreement End all litigation End proxy contest				
2. Total of 2 BOD Seats					
3. Ted Miller Co-Chairman with Rob Bartolo					
4. Chuck Green – Director					
Accept Settlement Proposal	Reject Settlement Proposal				
Add two directors with significant tower experience and significant study of fiber situation	Prolonged proxy fight				
Settle all outstanding litigation	Expend significant shareholder capital: \$15mm++				
Company gets benefit of all Boots work helping with decision making and accelerating process	Significant distraction during pivotal time				
Directors join with significant investment in Crown Castle success	No benefit of Boots outside work/perspective on fiber				

Presented with a reasonable settlement proposal, the Board never countered or responded and instead chose this proxy contest

Boots Objective: Cooperation, not Control

- Despite Crown Castle's comments in its letter to shareholders on 4/24/24 that: "ceding the control that Mr. Miller is demanding could jeopardize Crown Castle's growth prospects and optimization" this has never been about control
- Boots originally proposed Ted Miller would serve as Executive Chairman given the recent departure of the CEO and the lack of a succession plan
- The Boots settlement offer eliminated the Executive Chairman role in part because Mr. Bartolo stated that the request
 might be hampering the CEO search process. This is an example of why the "self-serving" narrative propagated by the
 Company is false.
- Boots' proxy campaign is about BOD seats, not specific BOD roles. Those decisions rest with the Board, which by definition Boots nominees will not control
- · Since the beginning, our proposal has been about four directors out of twelve by definition this is not control
- Furthermore, the Boots Settlement proposed only two directors which further emphasizes this has not been about control



Crown Castle's assertions that this is all about ceding control to Ted Miller is PRIMA FACIE FALSE

How We Got Here: A Timeline of Events

Project Boots

August

Project Boots began its evaluation of CCI fiber and tower seaments. First reached out to Board August 15

September With hopes of persuading Board to sell fiber, surveyed

potential fiber buyers/financing sources for initial valuation reads

Early October

Validated thesis with advisory team. Assembled diligence materials and populated data room

Mid/Late October

Conducted formal presentations with potential fiber buyers/financing sources. Signed NDAs and granted

access to data room

November

Continued to refine long-term Towerco approach, including use of fiber proceeds, cost structure and technology roadmap

December

Matured potential fiber buyers/financing sources in their diligence. Multiple attempts to contact Board between the 15th-21st. Met with Chairman/Interim CEO on the 27th

CCI Activities

September CCI reaffirmed commitment to fiber, expressed optimism about growth rates

October 19th

CCI Q2 Earnings Call - Continued support for fiber strategy

November 27th/28th Elliott released Restoring the Castle presentation and 220

demand

December 7th Jay Brown resigned and Tony Melone

December 20th CCI announced cooperation agreement with Elliott. was appointed interim Created Fiber Review subcommittee

Handling of Boots Team: A Timeline of Events

Boots Action

January/February

Project Boots presents plan and interviews with Board

Early March

Boots brings litigation against Elliott cooperation agreement, given potential evidence of entrenchment and sense that cooperation agreement constrains Board's business judgment

Mid/Late March

As part of "fresh look" and in exchange for dropping litigation, Boots offers to settle on Executive Chairman and number of Board seats

Early April

Boots files preliminary proxy statement

Mid April

Boots brings suit against the Board size increase in the critical, late stages of the proxy contest

CCI Response

February

The Board does not meaningfully engage and rejects the Boots nominees

Early March

CCI claws back agreement and gives Boots "fresh look" but fails to promptly disclose this to shareholders

Late March

Refuses to engage meaningfully in "fresh look" and in the midst of the process, issues preliminary proxy nominating the same incumbent directors, without notice to Boots

Mid April

The Company files definitive proxy statement; announces appointment of new CEO and expansion of the Board

Late April

The Company reduces size of Board back to 12 in light of the litigation

Strategic Direction 45

The Board Has Offered Limited Guidance on Fiber

Q1 2024 Earnings Call Statements:

- "On seven other occasions between January 11, 2024 and the date of the preliminary Proxy Statement, the Fiber Review Committee met with its outside legal and financial advisors to evaluate strategic alternatives for separating all or part of the Company's Fiber segment..."
- "we are happy with the pace that it's going but don't have an end date for you"
- "we have recently engaged with multiple parties who have expressed interest in a potential transaction involving all or part of our Fiber business. **These discussions are ongoing.**"
- "So we're looking at different structures, different formats. So to answer your question, either the whole thing or what I would call the enterprise Fiber business or both in play."



The most that the Company has offered shareholders are a few vague remarks in its most recent earnings call

Comparing Fiber Plans

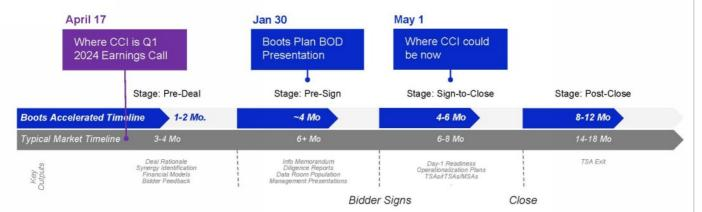
	Boots	Crown Castle
Fiber Valuation	Review complete. Based on extensive dialogue with potential buyers and financing sources, using publicly available information, Boots diligence model contemplates \$12.5bn	N/A, No public disclosure. "7 meetings with advisors beginning January 11"
Carve-Out Structure	Review complete. Propose selling entirety of Fiber Segment (solutions/small cells). Retain 25% ownership to (1) maintain go-forward exposure (2) strategic alignment and (3) reduce buyer check size. Analysis indicates selling entirety mitigates operational issues separating in place small cells from fiber solutions infrastructure. Separation increases marketability of asset due to combined growth profile (see slide 79)	In midst of review. Evaluating separation of all or part of the Company's Fiber segment, including the potential sale, spin-off/split-off, joint venture or merger of all or part of the Company's Fiber segment, as well as the fiber solutions and small cells subsegments
Use of Proceeds	Plan Released. Debt paydown/buyout, Share buyback, ATT/TMO buy out (see slide 80)	N/A. No public disclosure. "7 meetings with advisors beginning January 11th"
AFFO Impact	Implications modeled. Increase AFFO after disc. capex per share by 55% (see slide 81)	N/A. No public disclosure. "7 meetings with advisors beginning January 11th"
Tax Strategy	Evaluation complete. Boots has identified a number of alternative approaches to manage the taxable income associated with the sale of the fiber business including \$1bn benefit to CCI and its shareholders via taking advantage of bonus depreciation decreasing by 50% from 24' to 25'. Unlike the Company, Boots' plan is not to reflexively fall back to making extraordinary distributions to shareholders (which are fully taxable to them) rather than developing viable strategies allowing use of proceeds to repay debt, fund stock repurchases and/or reinvest in the Company's core business (without tax to either the Company or its shareholders).	N/A. No public disclosure. In response to Boots' tax strategies, the Company has responded in an overly simplistic fashion that "Crown Castle, being a REIT, is exempt from paying taxes as long as it distributes its taxable income to shareholders each year," which demonstrates a lack of care and determination by the Board.
Transaction Counterparties	25 counterparties signed to NDA. Have had discussions with multiple parties starting in September. 25 buyers and financing sources under NDA who have been walked through diligence and have expressed interest in a fiber transaction as we have structured it.	In midst of review. Recently engaged with multiple parties who have expressed interest in a potential transaction involving all or part of the fiber business
Leverage	Implications modeled. \$0 Floating rate debt; total debt decreases by 25% (see slide 81)	N/A. No public disclosure. "7 meetings with advisors beginning January 11th"
Dividend Implications	Implications modeled. Options presented to either maintain current dividend by incurring incremental debt through 2029 or decrease dividend and pay out of cash flow (see slides 117-118)	N/A. No public disclosure. "7 meetings with advisors beginning January 11 th "
Timing	Began review in August 2023 and presented comprehensive plan in January 2024	Began review on January 11, 2024



Despite being offered Boots' comprehensive materials in January, the Board's actions have delayed resolution and shareholders have paid for duplicative work

Fiber Plan: Crown Castle is Months Behind Boots' Schedule

Boots presented a comprehensive plan to the Board on **Jan 30th** including an execution timeline, which is summarized below. See Slide 98 for the full timeline as presented in the meeting.



0

The Board conducted superficial due diligence, refusing to take the free step of signing an NDA and using our materials

Board's Lack of Tower Focus

"

[W]e didn't have a deep dive into the [t]ower cost structure... there are areas for operational efficiency and he's an expert in extracting those on the tower side as well. So like I said, it was more focused on the fiber segment, but stay tuned on the tower segment as well."

Rob Bartolo, Crown Castle Chairman (Q1 2024 Earnings Call)

•

Given the Company's underperformance and poor capital misallocation, shareholders deserve far greater urgency from the Board on what a tower company plans to do about its tower business.

Crown Castle's "Board Refresh" Solution

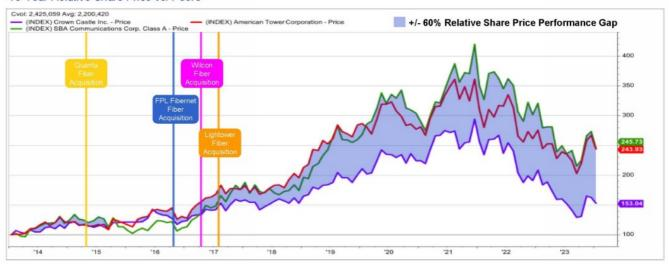
	Directors	Experience and Performance		
Legacy Directors	Ari Fitzgerald	No previous TowerCo experience		
	Cindy Christy	Responsible for over a decade of severe underperformance and poor judgment		
	Rob Bartolo	Oversaw and administered failed Fiber strategy		
	Anthony Melone			
	Andrea Goldsmith			
2020 Refresh	Tammy Jones	No previous TowerCo experience		
	Kevin Stephens	Oversaw period of severe underperformance (TSR relative to AMT and SBAC of		
	Matthew Thornton	542% and -153% respectively)		
2023 Refresh	Kevin Kabat	Added some Towerco experience (Brad Singer)		
	Jason Genrich	Added some relevant Fiber experience (Sunit Patel)		
	Sunit Patel	Too early to judge performance		
	Bradley Singer			



Post-refresh this Board still lacks requisite TowerCo experience, especially given the strategic shift ahead

CCI vs. AMT & SBAC: The Value Gap Remains

10-Year Relative Share Price vs. Peers



The Legacy Directors created a significant value gap relative to peers

CCI vs. AMT & SBAC: 2020 Directors Fail to Close the Value Gap

2020 Directors	Tenure	Relative TSR Performance			
Tammy K. Jones,	3.4 years	(542%)	(153%)		
Matthew Thornton, III		AMT	SBAC		
Kevin A. Stephens					

Key Considerations

- Brought in to review fiber 3 years with no review
- \$4bn+ in incremental Fiber investment during tenure
- Approved of a debt-fueled dividend / increases at least \$3bn of incremental borrowing during tenure
- \$4.5bn of Incremental net debt during tenure
- Failed to institute a succession plan at CEO level
- Present for significant degree of executive turnover
- · Acquiesced to Elliott's Cooperation Agreement



Tammy Jones, Matthew Thornton, and Kevin Stephens have been on the Board for 3+ years and have overseen an incredible stretch of poor performance

CCI vs. AMT & SBAC: 2020 Directors Fail to Close the Value Gap

Relative Share Price Performance vs. Peers Since CCI's "Board Refresh" responsive to Elliott's 2020 Engagement



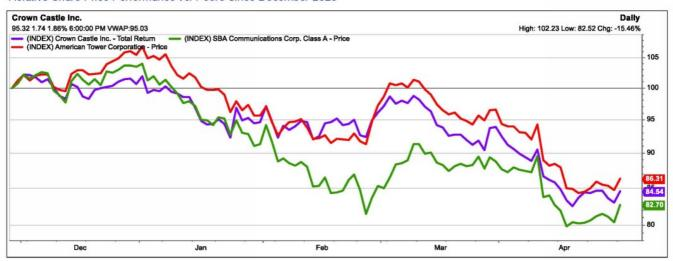
©2024 Boots Capital Management, LLC

Source: FactSet. Data as of March 28, 2024

PROJECT BOOTS

CCI vs. AMT & SBAC: Market's Response to Strategic Guidance

Relative Share Price Performance vs. Peers Since December 2023



around Fibe

The Company is still trading at a discount to peers despite the recent strategic guidance around Fiber, Towers and Board refresh

©2024 Boots Capital Management, LLC

Source: FactSet. Data as of April 29, 2024.

Source: Factset 4.19.24

Buy, Sell, Hold - 70% of Analysts Rate CCI Sell or Hold



Analysts have rated CCI significantly worse than AMT and SBAC

CT BOOTS

How We're Different and How We Make An Impact

Decades of Direct Industry Experience and Sound Judgment

- Billions of dollars in entrepreneurial value creation for shareholders across different companies
- Intense tower focus including the "Godfather of the Global Tower Industry"
- True leaders who can help support the CEO and provide confidence to the employees
- Experience in seamlessly integrating into a board and making unbiased decisions

Track Record of Success and Good Decision-Making for CCI

- Built a comprehensive fiber review plan that the Company is now directly emulating
- Extensive shareholder dialogue and support from shareholders
- Skin in the game: Approximately \$100mm of economic exposure
- Practical minded: Settlement offer made to end distractions and help rebuild the Board

Specific Skills and Operational Excellence to Reboot CCI

- Tower operating and M&A experience
- · Carrier relationships
- Distinct operational skills: Project Management, Compensation, Digitization, Automating Workflows
- Relevant experience with complex digital infrastructure carve outs
- Credibility as Company Co-Founder to make hard changes that improve the Company

and pio

Boots team has the experience and expertise only found among industry founders and pioneers

Give Us the Tools and We Will Finish the Job

Track record over the last seven months:

- · Raised capital around the Boots thesis for Crown Castle
- Comprehensive plan for Fiber carve out including use of proceeds and tax
- · Developed long-term plan for CCI as a pure-play tower company
- · Extensive diligence
- · Equity investment that outstrips other Board members by multiples
- · Secured 25 buyers/financing sources
- Successfully litigated CCI, resulting in clawback of Elliott cooperation agreement and maintenance of status quo of Board size in light of proxy contest
- Engaged with the largest shareholders of CCI, collectively owning ~30%



"There is a fundamental difference between someone who has conceptualized, designed and built the house and someone who has been handed the keys to live there and maintain it. The incumbent directors have not been good stewards of the house."



•

Initiating change at an S&P 500 member is difficult and typically the domain of institutional funds. Coming this far as a Founder led team of nominees speaks to our passion, commitment and expertise.

OJECT BOOTS

Case Studies – Ted Miller's Independent Director and Governance Expertise





Airgas

Air Products targeted Airgas and nominated Mr. Miller to the board

- Once on the board, Mr. Miller voted against Air Products' acquisition bid for Airgas
- This was one of the first instances of a director voting against a proposal brought by the activist that nominated them
- Despite originally joining as a hostile candidate, Mr. Miller was appointed on the Governance and Compensation Committee
- · He also served on the Finance Committee and Audit Committee
- Airgas was later sold for valuation of approximately double that of Air Product's best and final offer



xerox

ACS

Mr. Miller joined the Affiliated Computer Services (ACS) board during a complete refresh

- Developed integral board level strategy and policies as Chairman of the Compensation Committee and member of the Audit Committee
- Revamped and designed the company's compensation program as Chairman of the Compensation Committee
- Led company to eventual \$6.4bn sale to Xerox and successfully negotiated executive compensation packages as part of the sale

Case Studies - Chuck Green's Tower Leadership and Board **Expertise**



Vantage Towers

Second-largest TowerCo in Europe with over 80,000 towers in 8 markets

- . Appointed to the board of Vodafone Group in January 2021, after the formal carve-out completed and in advance of the IPO on the Frankfurt Stock Exchange, expected in Q2 2021
- · Appointed to Chair of the Audit, Risk and Compliance Committee and member to the Remuneration Committee
- · As one of two tower industry experts on the board, worked closely with the Non-Executive Chair and Vodafone Group members and was actively involved in the growth strategy, financial reporting, sales & marketing, including advising on SPAs, MLAs and SLAs and operational excellence processes.





EDOTCO/Axiata

Largest TowerCo in S. Asia with over 58,000 sites in 9 markets

- Advisor to Axiata Group CEO, Jamal Ibrahim and board in November 2012 on the pros & cons of the tower carve-out
- · Axiata decided to carve out their tower assets in early 2013, appointing Chuck to the Edotco Board, where he served for 8 years
- · Appointed as a member of the Audit and Remuneration Committee, Chair of Related Party Transaction and Strategy Committee, and actively mentored Edotco CEO, Suresh Sidhu and the rest of the senior management team
- · Grew assets from 16,000 towers in 3 markets in S. Asia to over 58,000 towers in 9 markets today, as the largest towerco in S. Asia

OJECT BOOTS

Case Studies: David Wheeler's Fiber and Tower Transactional Expertise





Interoute

Europe's largest, independent enterprise fiber network

Mr. Wheeler led the Credit Suisse team, which acted as advisor and/or lead underwriter on the following transactions:

- First European enterprise fiber high yield bond in 2015 to finance acquisition of Easynet
- Obtaining Interoute's inaugural bond rating
- · Largest Term Loan B for a European fiber company in 2017
- Largest European enterprise Fiber M&A deal with sale of Interoute to GTT in 2018 for Euro 1.9Bn at a multiple of 11.5x EBITDA. Over 80 indications of interest from interested bidders with 10 bidders providing second round bids.



Rai Way

Italian mobile and broadcasting tower company

Mr. Wheeler led Credit Suisse team which acted as:

- · Global Coordinator on Europe's first ever tower IPO
- One of the largest European privatizations in 2014 and named Italian IPO of the year
- Managed IPO road show with over 100 international investors
- Advised on carve out of Rai Way from parent Rai (owned by Italian government)

STOOR TOOLS

Case Studies – Tripp Rice's Telecom Technology Leadership and Expertise

visual intelligence

Visual Intelligence

Digitizes tower infrastructure with an emerging new category of Engineering Class drone data

- President and CFO of innovative digital twin technology company
- · Technology leverages AI to automate telecom workflows
- Lead a dedicated team of technology experts, engineers and field personnel
- Customers include the largest towercos, carriers and turf vendors in the world
- · Partner with telecom vendors for specific areas of workflow expertise

$\mathsf{Power}^{\mathcal{X}}$

PowerX

Automates telecom power management leveraging proprietary Al technology

- · Advisory Board: Al telecom automation company
- Technology leverages AI to increase energy efficiency across telecom infrastructure.
- Work with a team across geographies to understand customer requirements and respond to needs
- · Focused on increasing adoption for innovative technology
- Developed a detailed understanding of energy workflow requirements to develop optimization

STOOT TOOLS

Respected, Principled Board Members: Ted Miller

"I've been on a bunch of corporate boards, but 90% of the people are just beholden to the Chairman and the pay they get. Ted is different. When I got to know him it wasn't under the best of circumstances. But having worked with him over a long period of time, I respected his diligence and his interest in finding a solution that was best for shareholders. He's an independent thinker with an entrepreneurial mindset. He is a leader who helps gets things done in a logical, principled way."

Peter McCausland, Founder, former
Chairman and CEO of Airgas, whose
defense against an unwanted takeover offer
from Air Products is regarded as one of the
most contentious and important takeover
fights in Wall Street history. Ted Miller was
placed on the Airgas board by Air Products,
and ultimately voted against Air Products'
buyout offer, saying it did not value the
company properly.

ECT BOOTS

Respected, Principled Board Members: Ted Miller

"Ted joined us on the board at ACS at a critical juncture. Our board was not functioning well, and Ted, as a key member in our rebuild, helped us successfully navigate and implement board level strategy that propelled the company to a \$6.4bn sale to Xerox. Ted is a man of purpose and principles. He brings operational know-how in a collaborative and energetic way. He helped me galvanize our board to reach the best outcome."

Darwin Deason, Founder and former CEO of Affiliated Computer Services, who recruited Ted Miller to the board. Ted helped implement a new executive compensation plan for the Company and prepare ACS for its landmark sale to Xerox for \$6.4bn

DIECT BOOTS

Respected, Principled Board Members: Chuck Green

"Chuck Green is a real tower industry expert and his contributions to the Vantage Towers Supervisory Board and key committees were driven by his extensive telecom infrastructure knowledge, experience and judgement. His leadership and diligence as Chair of the Audit, Risk and Compliance Committee and as a member to the Remuneration Committee were invaluable in promoting professional board governance, successful corporate strategy, and operational improvements in our various markets. His guidance to the rest of the board and senior management team, was clearly focused on maximizing returns for our majority investor, Vodafone Group, as well as public shareholders following our IPO on the Frankfurt Stock Exchange in 2022."

Rüdiger Grube, Vantage Towers Supervisory Board

Rüdiger Grube brings over 30 years of international executive and non-executive Board experience. He previously had a long career at Daimler-Chrysler across a variety of roles, was CEO and Chairman of Deutsche Bahn, and was a member of McLaren's Supervisory Board.

Respected, Principled Board Members: Chuck Green

"Chuck Green was an invaluable member of the board at edotco, and was both an able steward of the business on behalf of the Board, as well as a great source of insight and mentorship for both myself and the rest of the management team. Many of the original building blocks for the company were put in place with the benefit of his experience and guidance. Chuck was ever ready to lend a helpful ear as well as to gracefully nudge the team in the right direction during the many forks in the road. He was particularly a strong mentor for myself in helping shape the "can do" attitude the team built to grow rapidly in the region"

Suresh Sidhu, Former CEO, edotco Group

©2024 Boots Capital Management, LLC

TOOR TOOL

Respected, Principled Board Members: David Wheeler

"David was the lead independent director and Chair of the Executive Committee (which effectively oversaw the operation of the company between board meetings). David was an extremely effective and talented director who was able to successfully navigate the complex and often acrimonious relationship between the two shareholders, always with a firm grounding in good corporate governance with the consistent goal of creating shareholder value."

Martin Stewart, CEO of NEP Group, a Carlyle portfolio company, Former CFO, Football Association in England, Former CEO, OSN in the Middle East, Former CEO SkyTV PLC New Zealand

DIECT ROOT

Respected, Principled Board Members: David Wheeler

"I am the former CEO of Interoute which was Europe's largest enterprise fibre network. I worked with David Wheeler and his Credit Suisse team on a number of different projects. This included: underwriting our inaugural bond offering and assisting us in obtaining our bond rating, refinancing and restructuring our debt profile through a term loan B offering, and most importantly acting as lead sell side M&A advisor on the sale of the company to GTT. Our shareholders were very pleased with the sale process managed by David and the resulting price achieved. David combined his expensive experience and knowledge of the global telecom sector, the leading strategic investors and a strong corporate finance skill set to great effect. He is a professional of integrity, energy, and deep sector knowledge with exceptional people skills. I would highly recommend him for a position on a board of directors, particularly in the TMT space."

Gareth Williams, Former CEO of Interoute

DIECT ROOT

Respected, Principled Board Members: Tripp Rice

"I am the CEO of PowerX Technology Limited (PowerX), a company that deploys AI and advanced data science to drive operational and management efficiencies across tower network infrastructure. I have had the distinct pleasure of getting to know and working with Tripp Rice in his capacity as Advisory Board member of PowerX.

Tripp has a deep and embedded knowledge of the TowerCo industry and he is alive to the most recent and evolving technologies which can drive efficiencies across tower networks. As well as his industry experience, Tripp also brings a financial and capital markets perspective that ensures return on investment is central to our product developments and customer discussions.

Tripp's knowledge has supplemented and reinforced our understanding of Power to Tower dynamics and this has helped us further develop our product set and deliver increased operational efficiencies and reduced GHG emissions to our global customer base. Tailoring an AI solution to the specific requirements of an industry is very challenging, and we are grateful to work with industry insiders like Tripp to bridge the gap between product and customer need." (October 2023)

Andrew Schafer, CEO of PowerX

DUECT BOOTS

Relevant TowerCo Industry Experience

		Boots Ca	ndidates		CCI Candidates			
	Ted Miller	Chuck Green	Tripp Rice	David Wheeler	Rob Bartolo	Kevin Kabat	Cindy Christie	Ari Fitzgerald
Founder of a TowerCo			a	a	c	-0	o	i i
Help found tower industry and towers as investible asset class			o o					
Take TowerCo public			G					
Work with Wall Street analysts in 1998 to build financial model and metrics that remain relevant today			0					
TowerCo operational experience			a	a				
Executive Chairman / CEO of public international TowerCo			o o	a				
Expertise digitizing TowerCo/Carrier infrastructure assets				G.				
Expertise designing digitized data bases to automate workflows				a				
Expertise utilizing Al to automate power at tower sites				0				
Extensive global experience with MNOs, Regulators, FCC, Ofcom, or Broadcasters			o.					
Global platform strategic planning and development experience								
Hands on operational experience across multiple industries globally			a	a				
Global merger and operational experience								
Global private and public company governance, data security, ethics and compliance			0					
Global multi billion dollar debt and equity fund raising in public and private markets			0					
Private equity and institutional partnerships				•				
Building cohesive global management teams and boards				a				
Developed, developing and emerging market experience								
Global experience in real estate, construction, outsourcing and engineering				0				
Wall Street structured debt experience								
Private equity and institutional partnerships								
Stock portfolio experience	o o			0				
Investment bank TMT global experience	a	0						
Extensive personal experience in working with investment analysts	•	0	a					
Extensive personal experience in working with credit rating agencies		0	0					
Public/Private TowerCo Founder/Board/Executive/Operational experience EMEA	o	•	0					
Advisor and board director of largest TowerCo in S Asia	G.		a	o o				
Advisor and board director of largest TowerCo in Europe	a		a	a				
Big 4 accounting firm experience		0	0	0				
Public company employee			o o					

JECT BOOTS

Corporate Governance Experience

	Ted Miller	Chuck Green	Tripp Rice	David Wheeler	Rob Bartolo	Kevin Kabat	Cindy Christie	Ari Fitzgerald
Public Company Board Experience Current or prior service as a director of a U.S. public company	•	•	a	c				
Financial Experience with capital markets, financial operations or service on financing or similar committee		•	•	•				
Risk Management Experience in overseeing, identifying and mitigating enterprise risk	•	•	•					
Accounting Background and experience in accounting, financial reporting or internal controls	•		•	o	*			
Corporate Governance / Ethics Current or prior service on governance, ethics or similar Board committee or experience working in internal or external audit	•	•	a	•			٠	
Legal / Regulatory Licensed attorney or other professional experience in law or with a regulatory agency			a	0				
HR / Compensation Experience with executive compensation and management of human capital and succession planning	•	•	•	•				
Executive Experience Experience serving as a current or former CEO or senior executive of a significant business segment or unit	•			•	*			
Operations Executive-level experience managing operations, with responsibility for developing and implementing operating plans	•	•	•	o				
Strategic Planning / Oversight Experience developing, executing or overseeing corporate strategic plans or overseeing an investment portfolio					٠			
Technology Knowledge of existing and emerging technologies and experience or expertise in identifying, developing or using new and emerging technologies	•	•	•	c				
Mergers and Acquisitions Significant experience assessing and managing major transactions	•	•	•	•				*.
Wireless / Telecom / REIT Industry Experience in or deep knowledge of our industry, including relevant technology or corporate structure, or other experience with a REIT	•	•	•	•				*
Academia / Education Experience working in academia or serving on a board of trustees of an academic institute	o	o	o	•				
Cyber / Information Security Experience managing or overseeing corporate cybersecurity threat landscape, information security and data privacy		•	G	٥				
ESG Experience in managing or overseeing sustainability practices and initiatives, including service on a relevant committee		•	o	•				*

©2024 Boots Capital Management, LLC

Reference made to the Board Matrix as set forth in CCI's proxy statement dated April 11, 2024

Boots Operational & Governance Excellence

Boots Value and Experience

Ted Miller (30 years of tower experience)

- · Co-Founder, CEO, Executive Chairman, Crown Castle
- · Director, Airgas (Public Company)
- · Director, Affiliated Computer Systems (Public Company)
- · Founder M7 Aerospace (global defense BPO company)
- · Founder, Visual Intelligence (Digital Twin tower automation company)

Chuck Green (26 years of tower experience)

- · First CFO, Crown Castle
- · Founder, Helios Towers Africa and Helios Towers Nigeria
- · Led carve out of largest TowerCo of southeast Asia
- Inaugural Lifetime Achievement Award, TowerXchange (2016)
- · Top 20 Industry Executive, TowerXchange (2020)

David Wheeler (45 years TMT banking experience)

- · Founded EMEA TMT groups for JP Morgan, Lehman Brothers and Credit Suisse
- · Vice Chairman, ECTA
- · Advisor, first significant European tower M&A transaction
- · Underwriting the first ever European tower IPO
- · Advised Dering Capital on bid to purchase TDF's French assets (mainly towers) for Euro 3.6bn and spin off fiber network (process was withdrawn)

Tripp Rice (18 years of investing and tower operating experience)

- · Investment Professional Experience: Bear Sterns, Wellspring and 4M
- · President, Visual Intelligence (Digital Twin tower automation company)
- · President, 4M HR Logistics (global Dept of Defense contractor)
- · Advisory Board Member, PowerX (Al based tower power management)

- · 50+ Years of Tower Experience
- Tower Operating / Execution Experience Globally
- · Private Global TowerCo Founder/Chairman/CEO/CFO Experience
- · Global Public TowerCo Founder/Chairman/CEO/CFO
- · Resource Connections Globally in Every Facet of TowerCo
- · Global M&A / Integration TowerCo Experience
- · Tower Company and Active Network Carve-Out Experience
- Global Tower Asset Digitization and Data Base Integration Experience
- Network Design, Development, Engineering, Construction and Maintenance Experience
- · Five 9s SLA (Service Level Agreement) Network Operational Experience
- · Global operational integration experience across different cultures

How We Support the New CEO as Board Members

Corporate strategy /
Capital allocation
(including Fiber sale) /
Corporate Finance

Investor relations: Dialog with major shareholders over the last 6 months

Mentorship (depth of tower experience)

Seven months of intense study to help complete a Fiber transaction

Specific knowledge of new technologies and workflow digitization

50+ year Telecom industry global contacts to support build-out of management team

Extensive board-level compensation plan experience

Co-founder, passion with a long-term shareholder value prospective

FCT BOOTS

The New CEO's Long To-Do List

The Boots team is excited to work with Steven Moskowitz

- Mr. Moskowitz brings a new perspective and historical tower experience to the table, both of which are important to the Company's next steps
- However, there is a significant amount of work to be done and the Boots team has the requisite knowledge and experience to help support Mr. Moskowitz
- Adding our extensive Tower related experience to the Board will create the needed mix to support Mr. Moskowitz

To-Do List:

- · Sell all / part of fiber / small cells to rerate
- · Allocate sale proceeds
- · Hire EMT and coalesce EMT / employee base
- · Set strategy short, medium, long-term
- · Set metrics that support strategy
- · Set compensation plan that support strategy / metrics
- · Implement strategy
- · Operate existing business
- · Restore culture
- · Hire requisite expertise across enterprise
- · Renew tower business with carriers
- · Digitize asset base / create database
- · Automate workflows
- · Streamline headcount
- · Outsource non-core activities
- Build new development, project management, construction, apply chain capability to build NextG infrastructure
- · Bring in M&A capability

- Boots has the capabilities and expertise to provide additive value across every facet of the organization
- Boots will provide Mr.
 Moskowitz with a natural hedge to the current state and bring balance to the Board
- Boots provides insurance to shareholders
- Boots brings the Tower operational and execution capabilities the recent Board refresh lacks

Boots Operational & Governance Excellence

Addressing the Hard Questions/Set the Record Straight

Q Aren't you doing this just to get your expenses reimbursed?

This makes no sense on its face. We have approximately \$100mm in Company exposure and have devoted more than seven months of effort to improving Crown Castle. We're not in it to get a few million dollars back

Q You haven't been at Crown Castle for more than two decades. Your experience is stale.

Messrs, Miller and Rice have been building entrepreneurial companies on the forefront of advances in the tower industry for over two decades. Since leaving Crown Castle, Chuck Green has served on 9 boards and has overseen over 150,000 towers as an executive or board member and has led 23 carveouts/Sale Leasebacks in 15 countries on 4 continents. We are deeply enmeshed in the tower industry at every level

Q Elliott has the same plan as you. Why should you be appointed to the Board when there's already an activist in place?

We never have been a repeat "activist," but rather a deeply concerned and committed company founder. We are prepared to be long-term investors in the Company, likely far longer than Elliott. And while Elliott brings some accountability to the board, its directors have no tower-company experience or the depth of experience that ours do. We view our roles as complementary to help restore a company that has lost its path.

O Asking for "executive chairman" is aggressively pushing for de facto control of the company

Our executive chairman approach was launched when the company had lost its CEO and needed immediate guidance. We have offered to settle with the Board and drop our executive chairman request. But the board never responded to this settlement offer.

Boots Operational & Governance Excellence

Addressing the Hard Questions/Set the Record Straight

Q Your lawsuit is frivolous and distracting

A We could not stand idly by as the Board continues to support a legal framework with Elliott that deprived shareholders of a fair election. We have been thanked by investors for ensuring the Board operates fairly and properly, and repeated Delaware court rulings and directives have ratified the merits of our case

Q Your directors harm the diversity of the Crown Castle Board

A We want to do what's best for the company. That means getting the four highest quality directors on the Board immediately. We are committed to diverse opinions and backgrounds and will commit to keeping the board within industry guidelines over the course of coming nominations and elections

Q Ted Miller's performance as the Crown Castle CEO was subpar

Mr. Miller founded the Company and he created billions of dollars of value for investors. Even at the time of his departure – in the midst of the dot-com crash of the early 2000s – Crown Castle outperformed its peers. On a relative TSR basis, CCI outperformed AMT and SBAC during Mr. Miller's tenure by 8% and 1%, respectively (8/18/98–8/2/02). The Company contends that CCI's \$1 share price at the time of Mr. Miller's exit demonstrates his underperformance. Share price without any context is a meaningless figure with which to measure Company performance. The context reveals that Mr. Miller defended the value of CCI better than peers during an unprecedented stock market cycle.

Q Is Mr. Miller doing this just to get son-in-law on the Board?

A Mr. Miller understood the risks and challenges associated with putting his son-in-law, Tripp Rice, on the Boots slate and decided to do so nonetheless given Mr. Rice's comprehensive understanding of the Company. Mr. Rice is a significant architect of the Boots plan and large, institutional shareholders have consistently remarked that they have learned a significant amount regarding CCI in discussions with Mr. Rice.

Working Together: Boots, Elliott, and CCI Directors

Boots (Industry Leaders)

- Bring Tower industry operational and execution expertise to help CEO and management team execute
- Contribute knowledge base of technologies specific to the tower industry workflow
- Have passion and credibility to stabilize and turnaround dysfunctional employee and executive ranks.
- Will rework compensation and incentive structures for management and employees
- Leverage extensive balance sheet and capital markets experience
- Conducted seven months of study around the fiber asset and dialogue with largest shareholders.
- Acute understanding of global tower industry

Elliott (Activist)

- Fiber knowledge by ownership of Windstream
- · Capital markets expertise and understanding
- · Macro economic perspective
- · Individual securities trading
- · Balance sheet and capital markets expertise
- A pragmatic focus on shorter-term performance

CCI Directors & Management

- · Historical perspective
- · Institutional knowledge
- · New CEO with fresh perspective

0

Shareholders stand to benefit from the combined experience, capabilities and decision-making of these three parties

Boots' Plan

Fiber Plan **Background** Towerco Plan Sell fiber for between \$12-15bn; current Work began in August Optimize headcount from 18 towers/EE to 23+ model contemplates \$12.5bn sale price Completed evaluation with Drive culture change to unlock value for shareholders while CCI retains 25% ownership to shareholder input using publicly quelling employee uncertainty available information and industry decrease buyer capital requirement Transition KPIs from backward-looking financial metrics to and establish long term alignment expertise forward-looking ops focus Initiative born out of frustration with Re-rate trading multiple to 25x Rebuild carrier relationships Company performance Realize \$1bn+ of tax benefits CCI positioned to successfully compete with AMT and SBA Seasoned team of industry Paydown debt/optimize balance sheet on opportunistic M&A executives and advisors Buyout ATT/TMO towers Digitize assets and workflow processes Detailed plan to sell fiber & Execute share buyback Enhance investor relations with frequent, transparent transition to a pure-play Towerco communication on new pure-play model Completed work gives CCI a 6-Simplify financial reporting; no FX exposure relative to peer month head start on fiber sale set Need for proactive plan and clear direction to combat tension and uncertainty in market



Two-part plan to deliver near-term and long-term shareholder value

Fiber Plan: Carve-Out Fiber/Sale

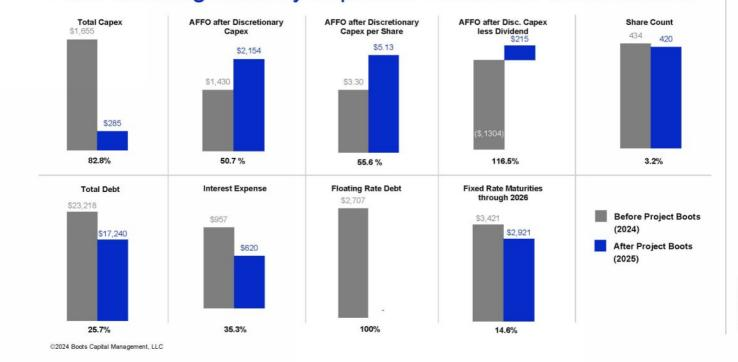
Key Term	Expectation/Considerations
Fiber Valuation Range	\$12-15bn based on work completed with buyersModeling work assumes \$12.5bn sale price
CCI Retained Ownership	 25% rollover equity Strategic alignment/reduces sponsor check size Go-forward exposure Mitigates operational issues separating in place small cells from enterprise fiber footprint Selling small-cells and enterprise in combination contributes to growth profile for buyer
Process Timeline	Target close in 2024. Completed work accelerates timeline by 6 months, according to EY
Tax Implications	 \$1bn+ Incremental CCI tax benefits if closed in 2024 Strategy to mitigate tax leakage Savings for Buyer if they are a taxpayer
Parties Contacted	• 63
NDAs Executed	• 25
Buyer Pool	 Qualified/significant infrastructure funds and strategic buyers for fiber Partnering opportunities across funds and strategic buyers identified
PublicCo Spin Taxable and Non-Taxable	Not preferred direction Increased complexity/certainty concerns Increased deal and regulatory timeline Shareholder relations implications Public company comparable multiples not attractive Lower levels of up-front cash proceeds realized Less flexibility and potential differences in prospective returns associated with retained equity May require Private Letter Ruling from IRS

Fiber Plan: Use of Proceeds

The Plan Results · Significant legal and financial due diligence has been · Maintain investment grade rating completed to optimize the use of proceeds · No drawn floating rate interest exposure · Priority to maintain investment grade rating @ 5.4x leverage · Reduced debt maturities between now and FYE 2026 · Payoff all floating rate debt · Negotiate for value with ATT/TMO and execute if appropriate · Optimized paydown/buyback of debt to maximize financial · Share buy-back to drive future total shareholder return benefit to the Company - \$1bn PV of interest savings · Optimized balance sheet and capital structure: de-risked, more flexible · Negotiate an early buyout of the ATT/TMO towers and lower cost of capital going forward · Share buyback • EBITDA multiple/debt de-risking helps facilitate M&A opportunities

Sources		Uses	
Sale Proceeds (net)	\$11,161	Floating Rate Debt Paydown	\$2,707
Rollover Fiberco Equity	\$1,300	Fixed-Rate Debt Paydown/Buyout	\$3,779
		Share Buyback	\$1,873
		ATT/TMO Early Buyout	\$2,802
		Fiberco Rollover Equity	\$1,300
Total Sources	\$12,461	Total Uses	\$12,461

Fiber Sale Significantly Improves TowerCo Fundamentals



TowerCo Plan: Back to Ops Basics

Optimize Headcount	Restore Culture	Technology Initiatives	M&A
Currently 18 towers/EE AMT Operates US with 23 towers/EE AMT Operates globally with 38 towers/EE In 2013, CCI Operated 40k towers with 1,400 EEs (29 towers/EE) Today, CCI Operates 40k towers with 2,200 EEs (18 towers/EE) Capitalize on global virtual workforce to lower costs Outsource work that is a commodity and not strategic	As a seasoned leader and the founder of the Company, Ted is uniquely qualified to reset the culture and rally the team behind the renewed focus on a core Towerco Focus on efficiency and shareholder return will be central to the go-forward strategy	 Significant digitization/ automation of lead-to-cash Current tenant onboarding timelines > 12 months Asset condition monitoring processes are antiquated Benefits ESG/HSE: reducing truck rolls and tower climbs Automated revenue assurance reduces costly and time-consuming dispute resolutions 	 CCI positioned to successfully compete with AMT and SBA on opportunistic M&A Fiber constrained M&A CCI will benefit from M&A in current rate environment vs. competition that executed during 0% rates

Project Boots: Moving with Experience, Urgency and Focus to Reboot CCI For the Long-Term

Fiber Sale Unlocks Significant Value – CCI Rerates to 25x+

2024 Fiber Sale – \$1 Billion+ of Potential Tax Benefits to CCI

Optimized Balance Sheet

6-Month Head Start On Fiber Sale

Fiber Sale Use of Funds Strategy: Paydown Debt; Buy Out ATT/TMO; Share Buyback

Bring Towers/Employee Ratio In Line with and Exceed Peers

25 Fiber Buyers/Financing Sources Under NDA – Months of Diligence

Clear Direction/Strategy for Employees and Stakeholders

Leverage Proven Technology - Digital Twins/Al/GIS - to Optimize Operations for Strategy Focused Organization v2.0

Fiber Sale Structure and Financing

Direct Engagement with Existing/Prospective Shareholders Rekindle Relationships with Carriers

STOOTS

Boots Team: 6-Month Body of Work to Improve CCI

- 1. Fiber Qualitative Analysis
- 2. Fiber Carve-out Model
- 3. Fiber Enterprise Business Opportunity Analysis
- 4. Fiber Small Cell Business Opportunity Analysis
- 5. Fiber Sale Structure Strategy
- 6. Fiber Sale Tax Impact Analysis/Structuring
- 7. Fiber One-time Separation Cost Analysis
- 8. Fiber Sale Strategic Synergies (Generic Targets)
- 9. Fiber Sale Strategic Synergies (Specific Targets)
- 10. Fiber Sale Process Buyer Due Diligence
- 11. Fiber Sale Process Financing Strategy/Participants
- 12. Fiber Prospective CEO Candidate List

- 13. TowerCo Go-forward Model
- 14. TowerCo Revenue Benchmarking
- 15. TowerCo Debt Restructuring Strategy
- 16. TowerCo Dividend Analysis/Strategy
- 17. TowerCo Dividend Yield Share Price Impact Analysis
- 18. TowerCo SOTP Analysis Impact to Share Price
- 19. TowerCo AFFO/FCF Analysis/Benchmarking
- 20. TowerCo Headcount Benchmarking/Go-forward Strategy
- 21. TowerCo GLBO Benchmarking/Go-forward Strategy
- 22. TowerCo Technology Impact Analysis/Strategy

Fiber Plan: Qualitative Due Diligence Completed

- · Evaluation of fiber assets known today. Comparison to industry peers in quality, scope, and size
- Review of fiber operations sales, delivery, ongoing operations, support. Determining areas of weakness and potential for improvement. Compared to industry peers as well as best practices
- Review and evaluation of both enterprise fiber and small cell, operating as two unique but complementary assets. Insight into
 whether they are effectively complementing each other
- Review of deployment as well as operational costs and considerations for specific markets as related to both enterprise fiber and small cells
- Review of current revenue sources and identified opportunities for future growth. Compared against competitors and industry knowledge
- · Evaluation of present processes and internal systems to identify short and long-term improvement opportunities
- · Strategies that should be considered as part of any growth plan for enterprise fiber
- · Review of small cell projects and compared them against industry standard metrics using like kind cities



Evaluation conducted by consultant who has consistent involvement in advising and operating fiber-based infrastructure companies for the last 15+ years

Fiber & TowerCo Due Diligence Items

Commercial and Operational	Тах	Corporate Finance
 Market size and growth (incl. small cell and enterprise revenue forecasts) Fair-share potential and enterprise penetration (incl. full-potential customers MRR) Fiber and small cell capital requirements SG&A and operating cost benchmarks Strategic and financial sponsor segment analyses and materials 	 Analysis to unlock TowerCo tax value that would maximize retained cash and the exit value of Fiberco in a tax neutral transaction Quantification of the benefits of the transaction closing in 2024 vs 2025 Tax-effected Fiberco REIT formation scenarios TowerCo share buyback analyses 	 Comparable company and transaction research and benchmarking Standalone Towerco and Fiberco Financial models Estimate of returns to CCI shareholders from sale of Fiber and use of proceeds, including debt paydown strategy, share buyback, cost reduction initiatives and ground lease buyouts Standalone Fiberco LBO model, including scenario analysis on enterprise growth and small cell node deployment

0

Boots recommends that EY continue its support for the transaction by working directly with CCI



Conclusion

Failed Leadership by Crown Castle Board

Governance

- · No succession plan has cost shareholders dearly
- · Board lacks relevant skillsets to support new CEO
- · Board poor refreshment process has resulted in continued underperformance
- · No honest attempt to settle
- · The cooperation agreement with Elliott and sham engagement with Boots reveals board's entrenched mindset

Value Destruction

- · Poor decision making to invest in fiber and ignore the tower business
- · Limited visibility and guidance on strategic plan
- Significant TSR underperformance over every relevant period for the last 10 years

Strategic Mistakes


- III conceived \$22bn investment in fiber has returned nothing for CCI shareholders
- · Towers remain stagnant while headcount grows
- · Insufficient cash flow to fund dividend results in unattractive debt funding solution

Highlights Need for Change to Drive Shareholder Value

Boots Capital Nominees Experience, Skills & Plan

- · Boots nominees are all highly qualified and have proven track records generating value in the tower industry
- · Boots has the plan to restore sustainable dividend, carve out fiber assets and maximize the value of the tower business
- Boots nominees have the operational expertise and skills to mentor, support and oversee the newly installed CEO
 Boots nominees are committed to restore good governance, company culture and focus on customers
- 0

VOTE GOLD CARD FOR BOOTS CAPITAL FOUR NOMINEES



Fiber Plan: Carve-Out Fiber/Sale

Key Term	Expectation/Considerations
Fiber Valuation Range	\$12-15bn based on work completed with buyersModeling work assumes \$12.5bn sale price
CCI Retained Ownership	 25% rollover equity Strategic alignment/reduces sponsor check size Go-forward exposure Mitigates operational issues separating in place small cells from enterprise fiber footprint Selling small-cells and enterprise in combination contributes to growth profile for buyer
Process Timeline	Target close in 2024. Completed work accelerates timeline by 6 months, according to EY
Tax Implications	 \$1bn+ Incremental CCI tax benefits if closed in 2024 Strategy to mitigate tax leakage Savings for Buyer if they are a taxpayer
Parties Contacted	• 63
NDAs Executed	• 25
Buyer Pool	 Qualified/significant infrastructure funds and strategic buyers for fiber Partnering opportunities across funds and strategic buyers identified
PublicCo Spin Taxable and Non-Taxable	Not preferred direction Increased complexity/certainty concerns Increased deal and regulatory timeline Shareholder relations implications Public company comparable multiples not attractive Lower levels of up-front cash proceeds realized Less flexibility and potential differences in prospective returns associated with retained equity May require Private Letter Ruling from IRS

Fiber Plan: Use of Proceeds

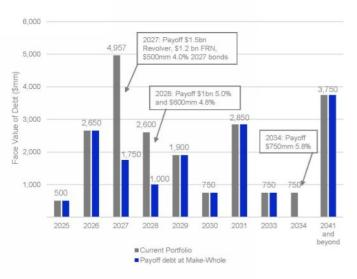
The Plan Results · Significant legal and financial due diligence has been · Maintain investment grade rating completed to optimize the use of proceeds · No drawn floating rate interest exposure · Priority to maintain investment grade rating @ 5.4x leverage · Reduced debt maturities between now and FYE 2026 · Payoff all floating rate debt · Negotiate for value with ATT/TMO and execute if appropriate · Optimized paydown/buyback of debt to maximize financial · Share buy-back to drive future total shareholder return benefit to the Company - \$1bn PV of interest savings · Optimized balance sheet and capital structure: de-risked, more flexible · Negotiate an early buyout of the ATT/TMO towers and lower cost of capital going forward · Share buyback • EBITDA multiple/debt de-risking helps facilitate M&A opportunities

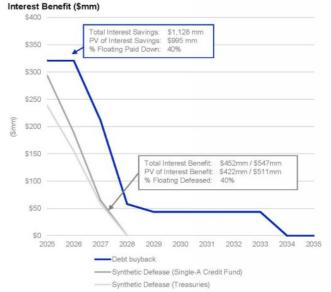
Sources		Uses	
Sale Proceeds (net)	\$11,161	Floating Rate Debt Paydown	\$2,707
Rollover Fiberco Equity	\$1,300	Fixed-Rate Debt Paydown/Buyout	\$3,779
		Share Buyback	\$1,873
		ATT/TMO Early Buyout	\$2,802
		Fiberco Rollover Equity	\$1,300
Total Sources	\$12,461	Total Uses	\$12,461

PROJECT BOOTS

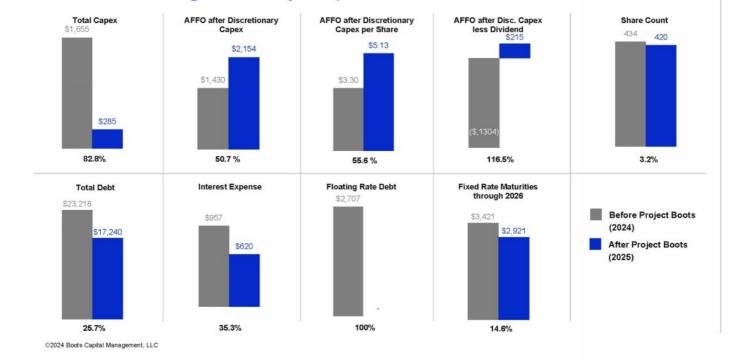
Debt Portfolio Alternatives

Current and Pro Forma Maturity Profile





Fiber Sale Significantly Improves Towerco Fundamentals



Selling Fiber And Small Cells Maximizes Value

- Based on our diligence, investigation with a major consulting firm and publicly available information we believe selling small cells and
 fiber together maximizes shareholder value. As our plan has always contemplated, this remains subject to review and confirmation by
 our team once non-public information becomes available to us
- · Attempting to split the assets creates significant technical and therefore execution risk to the Company
- Furthermore, from our conversations with buyers and financing sources the combined growth profile of the enterprise and small cell business will drive valuation
- Historically small cells have been responsible for 75%+ of the Fiber related capex and retaining it will continue the overwhelming
 majority of the cash flow drag that has impacted shareholder value

	FIBER SOLUTIONS	SMALL CELLS	
Est. Annual Revenue Growth	2-3%	14.7+%	
Est. Annual Churn	10%	1-2%	
Est. Escalators	0%	1-2%	
Customer Contract Term(1)	3-5 years	10-12 years	
Customers	Education, Healthcare, Financials	Verizon, TMO	

⁽¹⁾ Assumed due to reported segment weighted average of 3 years but industry articles highlight Small Cell durations are 10-12 years



The combination of the valuation impact, technical risk and the cash flow dynamics establish that selling the segments together is the optimal path

Technical Challenges for Small Cell & Enterprise Separation

Identified Challenges	Description	Potential Remediation	Net Impact
Diversity of Site Configurations	Sites can be single tenant, collocated on the same pole, or near-net locations. Additionally, some small cells can have varied configurations within those segments. Some can be entangled with the Enterprise on the premise. Sites have not conformed to a standard architecture in the process of CCI builds and acquisitions, which creates complexity	Detailed and timely site-by-site separation analysis of the small cells For those with minimal documentation, site visits may be required to assess the connectivity and infrastructure	Onerous technical considerations in the sample and long-term agreements that may prohibit reaching full potential commercial value of the sties Significant investment into separating the infrastructure Uncertainty that sites can be fully separated despite best efforts, but may have potential
Backhaul Separation	Small cells receive a connection via a lateral off the backbone and can be split further to connect different types of sites There do not appear to be aggregation points or carrier hotels where demarcs would be separated easily		
Transaction Timeline Alignment	 A separation demarc has not been selected between the Enterprise and would likely need to be configured between each scenario and aligned 	Site-by-site or large sample demarc scenarios to build policies TSA/MSA agreements that are long-term and costly to manage	
Maintenance & Prioritization	 Ongoing maintenance (planned & emergency) being completed and prioritized accordingly between the parties. 	Legal language and stiff penalties	Increased downtime on the network, Reduced network performance for the customer(s) Difficulties in customer support/service since there are now multiple new layers between the customer and the supplier

- The expenditures in time, legal work, field work, network augmentation, documentation, audit and true up are high enough to make one consider the benefit of why this would be a successful solution
- The ongoing collaboration agreements between parties such as these are difficult to write, nearly impossible to enforce in the field, and never possess strong enough penalties that may be levied to incentivize true collaboration. Each entity will have their own goals which are not aligned with the other

Technical Challenges for Small Cell & Enterprise Separation

Highly Unlikely TECHNICAL VIABILITY Manageable Zoom in on the Lateral 288+ Vertical Asset Vertical Asset Lateral Lateral Strands: Mixed physical strands within conduit that vary for every lateral Conduit Enterprise Buyer Enterprise Buyer Enterprise Buyer Enterprise Buyer

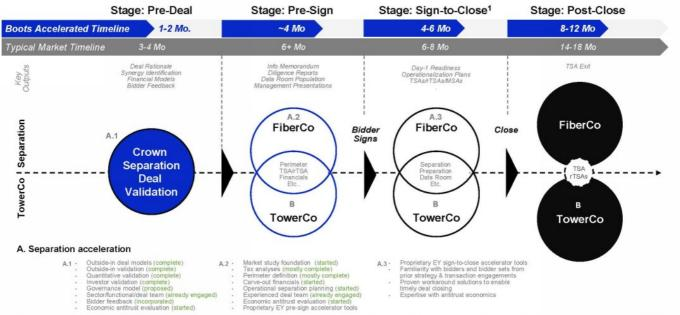
Scenario: Try to separate fiber strands within conduit and with a fiber cable (e.g., within a single conduit with 288 strands, separate 140 for an entity) Scenario: Separate at the vertical asset for a clean demarcation • Trechnically the easiest option

- Would require highly detailed and available records (highly unlikely)
- Need to account for inevitable error rate (as typically experienced in industry) that has a cost
- Separation process could be taken to a standstill and ongoing businesses could come to a standstill at the local area level (specifically with agreement between physically shared infra, dis-synergy in jobs touching infrastructure, etc.)
- Maintenance and growth would be technically challenging (accessing infrastructure for maintenance, break/fix, adding an incremental site or building) and, as a result, costly

- There have been next to no businesses that generate economic return in this way without the backhaul (revenue, proposition attractiveness,, etc.) even with some sort of split. I.e., lease and even some split of backhaul would still challenge the economics
- Third party dependency for backhaul creates unattractive offer for tenants

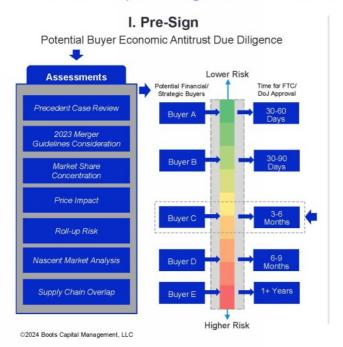
Possibly ECONOMIC VIABILITY **Highly Unlikely**

Fiber Plan: Sale Timeline



B. Towerco Value Realization Workstreams from Boots and EY analyses completed in tandem to support full potential value for TowerCo (RemainCo)

Economic Antitrust analyses to inform regulatory risks towards expediting Fiber transaction review and approval timelines





Towerco Plan: Back to Ops Basics

Optimize Headcount	Restore Culture	KPI Methodology	Carrier Relationships
 Currently 18 towers/EE AMT Operates US with 23 towers/EE AMT Operates globally with 38 towers/EE In 2013, CCI Operated 40k towers with 1,400 EEs (29 towers/EE) Today, CCI Operates 40k towers with 2,200 EEs (18 towers/EE) 	As a seasoned leader and the founder of the company, Ted is uniquely qualified to reset the culture and rally the team behind the renewed focus on a core Towerco Focus on efficiency and shareholder return will be central to the go-forward strategy	Re-institute proven framework to transition from lagging financial metrics to forward looking KPIs Innovation leader engaged and has been working through due diligence with our team	Fiber drove carrier relationship narrative Reinvigorate relationships with customers and openly leverage CCI's renewed balance sheet to improve long-term relationships that drive additional CCI profit
 Capitalize on global virtual workforce to lower costs 			
Outsource work that is a commodity and not strategic			

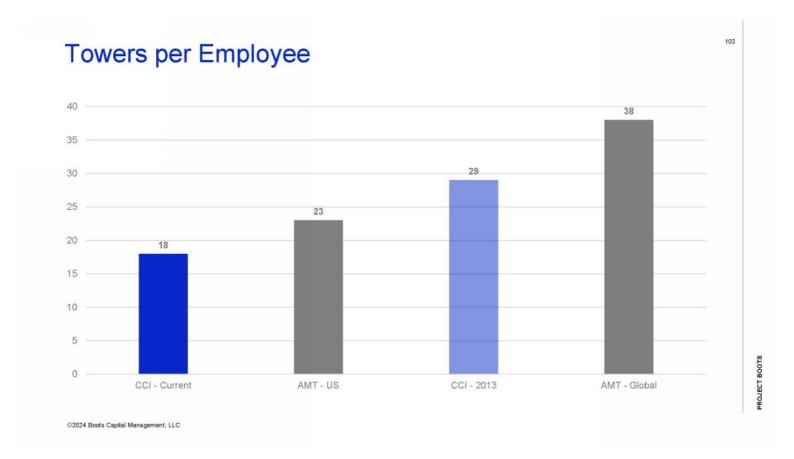
STOOT BOOTS

Towerco Plan: Back to Ops Basics

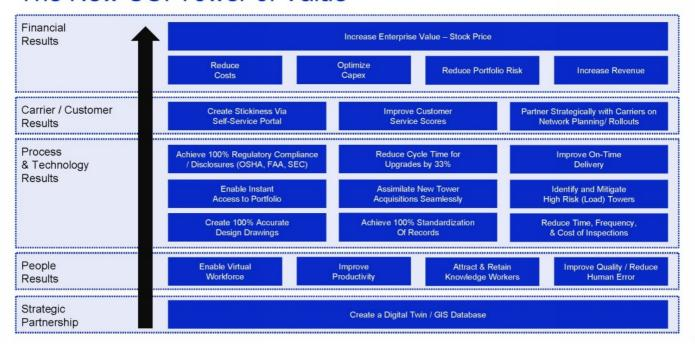
M&A	Ground Interests	PA Corporate Campus	Technology Initiatives
 CCI positioned to successfully compete with AMT and SBA on opportunistic M&A Fiber constrained M&A CCI will benefit from M&A in current rate environment vs. competition that executed during 0% rates 	Ground interests core to CCI's business Continue acquisition of ground leases	Premature to shut down PA Near-term it is important to employee morale and corporate stability to continue to operate PA	Significant digitization/ automation of lead-to-cash Current tenant onboarding timelines > 12 months Asset condition monitoring processes are antiquated Benefits ESG/HSE: reducing truck rolls and tower climbs Automated revenue assurance reduces costly and time-consuming dispute resolutions

0

"Companies can no longer rely on leverage and cheap money to fuel returns... companies must source good deals make operational improvements" - GS Asset Management Chief Marc Nachmann



The New CCI Tower of Value



©2024 Boots Capital Management, LLC

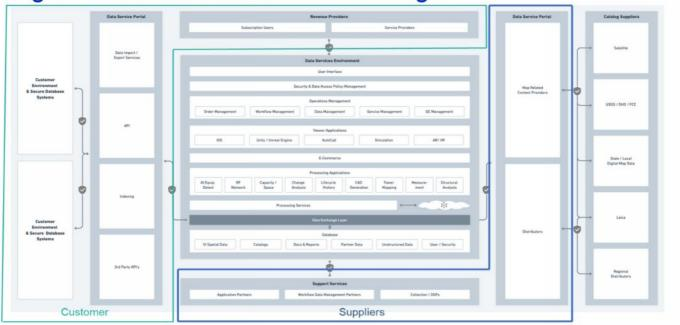
TOOR TORING

STOOT TOOLS

Digital Impact to Tower Lifecycle Management

Upgrade Request	Site Visit	Upgrade Approvals	General Arrangement Drawings	Structural Analysis	Site Climb Down	Fabrication Drawings	Detailed Design Pack	Site Construction	Handover
Traditional U	pgrade Proces	ss							~98 days
Process Start	7 days	7 days	7 days	7 days	7 days	7 days	14 days	28 days	14 days
\$0	\$1,050 6 ppl @ \$175	\$450 6 ppl @ \$75	\$1,200 6 ppl @ \$75 + \$750	\$1,500 3rd party designer	\$1,500 2 ppl structural team	\$500 Est. drawings	\$3,000 DD's & Cons Pack	na Construction Cost	\$1,050 ~\$10,250
nitial call off by client as request for apgrade	Site Provider, Construction, RF, Tx, Planner, Acq & designer	Each member has to review and add an approval or rejection	Drawings then created and also distributed to all for approval	Capacity Check on the structure by design analysis required	Where structure needs mods, a visit to measure for member size	Fabrication Drawings for replacement items need to be created	Full detailed design for construction and connection created	Site Teams rectify and install new upgrade on the site location	2 or more visits for handover and inspection to the client required
Upgrade Prod	cess with Eng	ineering Class	Drone Data						~63 days
Process Start	7 days	3 days	3 days	3 days	0 days	3 days	7 days	28 days	7 Digital Twin
60	\$999 Drone capture	\$450 6 ppl @ \$75	\$575 6 ppl @ \$75 + \$125	\$700 VI solution	\$0 Not required	\$250 Est. drawings	\$1,500 DD's & Con Pack	na Construction Cost	\$725
Initial call off by client as request for upgrade	UAV Operator ONLY	Each member has to review and add an approval or rejection	Drawings then created with the model in 3D with Drawings Available	Structure automatically checked by VI	All information available in the structural model from Capture	Available from the 3D digital twin for measure and extract.	Reduced detailed design for construction and connection created	Site Teams rectify and install new upgrade on the site location	~\$6,200* Just 1 visit for handover and inspection to the client required

Digital Twin: Full Data Services Design



SECT BOOTS

Boots Phase 2 Innovation Plan: Reboot, Enhance & Grow

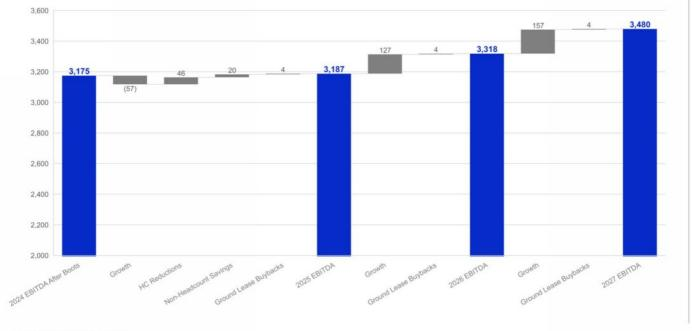
Strategic Initiatives	Key Intended Outcomes (KIOs)
✓ Establish ROIC as Key Performance Indicator (KPI) and Link ROIC to Executive Compensation	✓ Align Executive Team with Shareholder Value (SHV) ✓ Eliminate non-value-added golden parachutes
✓ Translate ROIC into subordinate Customer, Operational, Technology, and People KPIs (turn off redundant reports)	√ Focus employees on Pareto or "Vital Few" to reduce conflicting goals and measures
✓ Cascade and align KPIs vertically and horizontally enterprise-wide	 ✓ Align all levels of the organization with SHV ✓ Silo-Bust to enhance cross-functional cooperation and create a process based organization
✓ Re-establish tower and small cell BTS	✓ Engagement with carriers on tower acquisitions/BTS which has been ignored >10 years
✓ Outsource non-core processes; implementing KPIs for service providers	√ Reduce headcount and expenses on core and non-core activities / operations
✓ Cancel all projects over \$100k and only restart those aligned to foregoing KPIs to create shareholder value	 ✓ Zero-based operating and capital budgets to fund those projects maintaining or enhancing SHV ✓ Free up organizational capacity / reduce headcount
	 ✓ Establish ROIC as Key Performance Indicator (KPI) and Link ROIC to Executive Compensation ✓ Translate ROIC into subordinate Customer, Operational, Technology, and People KPIs (turn off redundant reports) ✓ Cascade and align KPIs vertically and horizontally enterprise-wide ✓ Re-establish tower and small cell BTS ✓ Outsource non-core processes; implementing KPIs for service providers ✓ Cancel all projects over \$100k and only restart those aligned

STOOTS TOTAL

Key Model Assumptions: 2025-2028

Variable	Assumption	Considerations
Revenue CAGR	4.5%	 In line with analysts' outlooks, inclusive of discontinuation of installation services
EBITDA Margin	69%	 Peer benchmarking identified improvement opportunities Conservatively, margins can be increased to 71% or \$70mm/yr Headcount reduction: Towers/EE from 18 to 23 (in line with AMT US) Non-headcount efficiencies \$50mm/year increase in GLBOs (from current \$50mm base)
Capex	\$300mm	In line with historical tower segment spend
Net Debt/Leverage	5.4x	 Focused on maintaining IG status If increased to 6.0x, \$2b of incremental 2025 borrowing increasing ~\$1bn/yr Debt includes ATT/TMO towers discounted at 8.2%
Dividend	90%	 2024 dividend maintained at existing level (funded with debt) Set using AFFO after discretionary capex or ~82% of AFFO 2025 Dividend: \$4.62/share with 6-7% annual growth (funded with cash flows)

EBITDA Bridge 2024-2026: Headcount Reduction to AMT US



Implied US EBITDA Multiple Calculations

AMT: Calculated Segment Level 2024E Adj. EBITDA

Geography	% Adj. EBITDA (a)	2024E Adj. EBITDA	Multiple (b)	EV (c)	GPCs considered in multiple (d)
Data Centers	6.0%	431	21.6x	9,336	Equinix, DigitalBridge, Digital Realty Trust
LatAm	16.0%	1,150	8.8x	10,158	Telesites, Sitios
Europe	6.0%	431	14.7x	6,344	Cellnex, INWIT, EuroTeleSites
Africa	10.0%	719	5.9x	4,213	IHS, Helios
APAC	4.0%	288	10.5x	3,018	Protelindo, Tower Bersama
US	58.0%	4,170	25.7x	107,098	n/a - calculation
Total	100.0%	\$7,190	19.5x	\$140,168	
2024E AMT Adj. EBI	TDA (e)	\$7,190			

SBAC: Calculated Segment Level 2024E Adj. EBITDA

% Adj. EBITDA (f)	2024E Adj. EBITDA	Multiple (b)	EV (c)	GPCs considered in multiple (d)
79.8%	1,565	22.1x	34,530	n/a - calculation
20.2%	397	8.8x	3,508	Telesites, Sitios
100.0%	\$1,962	19.4x	\$38,038	
ESTECTION CONT.	atomics.	7	·,	
	79.8% 20.2%	79.8% 1,565 20.2% 397 100.0% \$1,962	79.8% 1,565 20.2% 397 100.0% \$1,962 19.4x	79.8% 1,565 22.1x 34,530 20.2% 397 8.8x 3,508 100.0% \$1,962 19.4x \$38,038

Detailed SOTP Indicates 25x EBITDA Multiple is Appropriate

Factrotes

(a) Source: HSBC analysis

(c) EV calculated as: market capitalization + LT debt + capital leases - cash & cash equivalents + minority interest + preferred stock. EV excludes

(d) Multiples calculated as a simple average of the GPCs' EVEBITDA multiples per geography based on selected time period.
 (e) Source: IP Moment analysis: SBAC Adv. EBITDA removae the impact of straight-line revenue and expenses to align with AMT Adv.

(e) Source: JP Morgan analysis, SBAC Adj. EBITDA removes the impact of straight-line revenue and expenses to align with AMT Adj. EBITDA

(f) Source Historical company f

2025-2028 CAGR / Average

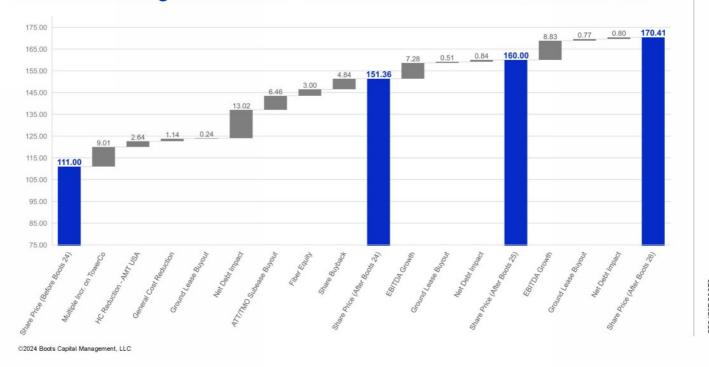
Fundamental Value Heatmap

					20 0/10/1//	
	Towerco	AMT	SBAC	Towerco	AMT	SBAC
US Tower Metrics						
US Revenue Per Tower	2	1	3	122,582	129,844	111,001
US Revenue Growth Per Tower	1	2	3	4.5%	2.6%	2.4%
US EBITDA Per Tower	2	1	3	86,944	101,534	85,252
US EBITDA Growth Per Tower	1	2	3	4.6%	2.8%	2.2%
US EBITDA Margin Per Tower	3	1	2	70.9%	78.2%	76.8%
Total Company Performance						
Total Revenue Growth	2	1	3	4.5%	5.3%	3.4%
EBITDA Growth	2	1	3	4.6%	5.4%	3.2%
EBITDA Margin	1	3	2	70.9%	61.4%	69.5%
Unlevered Free Cash Flow Growth	2	1	3	5.5%	7.4%	2.6%
Dividend Payout as a % of AFFO	1	2	3	81.6%	61.1%	26.1%
Dividend Payout as a % of AFFO after Discretionary	1	2	3	90.0%	88.8%	36.1%
FX Exposure and Leverage						
% of Non-US EBITDA	1	3	2	0.0%	46.0%	21.9%
% of Non-US Revenue	1	3	2	0.0%	57.6%	29.4%
Net Debt / EBITDA	2	1	3	4.72	4.41	6.04

PF CCI #1 or #2 Except Margin/Tower

Note: For Dividend Payout as a % of AFFO Before/After Discretionary, we have run out the 2023 metrics for AMT/SBA and are using the projection metrics for Towerco.

Share Px Bridge: 25x 2025 - Headcount Reduction to AMT US



CT BOOTS

Share Price Sensitivity Tables

EBITDA Multiple Sensitivity 2025-2026

	EBI	TDA	% Price	Change
EBITDA Multiple	2025	2026	2025	2026
23.0x	\$136.14	\$143.34	22.7%	29.1%
24.0x	\$143.76	\$151.25	29.5%	36.3%
25.0x	\$151.36	\$159.15	36.4%	43.4%
26.0x	\$158.95	\$167.06	43.2%	50.5%
27.0x	\$166.54	\$174.96	50.0%	57.6%
28.0x	\$174.13	\$182.86	56.9%	64.7%

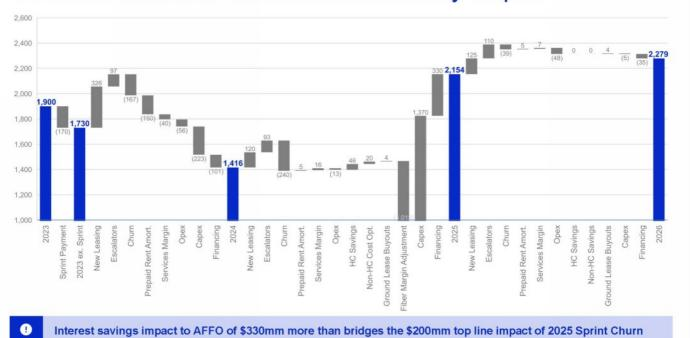
Dividend Yield Sensitivity 2025-2026

	Dividen	d Payout	% Price	Change
Div. Yield	2025	2026	2025	2026
3.00 %	\$153.95	\$162.86	38.7%	46.7%
3.25 %	\$142.11	\$150.33	28.0%	35.4%
3.50 %	\$131.96	\$139.60	18.9%	25.8%
3.75 %	\$123.16	\$130.29	11.0%	17.4%
4.00 %	\$115.46	\$122.15	4.0%	10.0%
4.25 %	\$108.67	\$114.96	-2.1%	3.6%
4.50 %	\$102.63	\$108.57	-7.5%	-2.2%

SOTP Analysis: 25x EBITDA - 2025 Trough EBITDA Used for Conservatism

ROJECT BOOT

Towerco Plan: AFFO After Discretionary Capex



Towerco Plan: Fiber Sale Price Sensitivity

Fiber Value ~\$12,500 and Tower Multiple Expansion to 25.0x

Stock Price Calculation (\$) as of December 2024

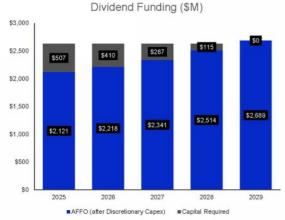
					Assumed	Tower Mu	Itiple (of 20	025E Towe	EBITDA)			
		18.0 x	19.0 x	20.0x	21.0 x	22.0 x	23.0 x	24.0 x	25.0 x	26.0 x	27.0 x	28.0 x
Fiber at	Calc Fiber Value (\$)											
9.3 x	10,488	94.90	102.24	109.58	116.92	124.25	131.59	138.93	146.26	153.60	160.94	168.27
10.1 x	11,334	96.29	103.74	111.18	118.63	126.07	133.51	140.96	148.40	155.85	163.29	170.74
11.1 x	12,461	98.21	105.80	113.39	120.99	128.58	136.17	143.76	151.36	158.95	166.54	174.13
12.1 x	13,589	100.20	107.95	115.69	123.44	131.19	138.93	146.68	154.43	162.17	169.92	177.67
13.1 x	14,716	102.28	110.18	118.09	126.00	133.91	141.81	149.72	157.63	165.53	173.44	181.35
14.1 x	15.844	104.44	112.52	120.59	128.66	136.74	144.81	152.89	160.96	169.04	177.11	185.18

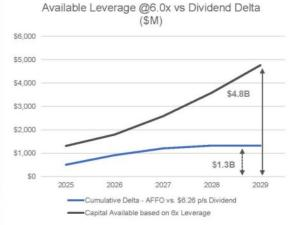
2025E EBITDA Used for Conservatism Given Trough for Sprint Churn.

% Calculated	Ctock	Drice	Increses	/0/ N
% Calculated	Stock	Price	increase	(%)

		Assumed Tower Multiple									
	18.0 x	19.0 x	20.0 x	21.0 x	22.0 x	23.0 x	24.0 x	25.0 x	26.0 x	27.0 x	28.0 x
Fiber at											
9.3 x	-14.5%	-7.9%	-1.3%	5.3%	11.9%	18.5%	25.2%	31.8%	38.4%	45.0%	51.6%
10.1 x	-13.3%	-6.5%	0.2%	6.9%	13.6%	20.3%	27.0%	33.7%	40.4%	47.1%	53.8%
11.1 x	-11.5%	-4.7%	2.2%	9.0%	15.8%	22.7%	29.5%	36.4%	43.2%	50.0%	56.9%
12.1 x	-9.7%	-2.7%	4.2%	11.2%	18.2%	25.2%	32.1%	39.1%	46.1%	53.1%	60.1%
13.1 x	-7.9%	-0.7%	6.4%	13.5%	20.6%	27.8%	34.9%	42.0%	49.1%	56.3%	63.4%
14.1 x	-5.9%	1.4%	8.6%	15.9%	23.2%	30.5%	37.7%	45.0%	52.3%	59.6%	66.8%

Boots Tower Co* Dividend @ \$6.26 per share





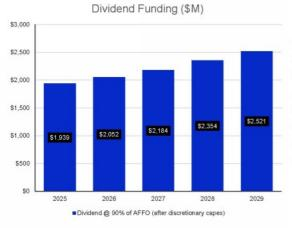
	2025	2026	2027	2028	2029
Leverage	5.6x	5.5x	5.3x	5.0x	4.7x
Dividend Growth		0.0 %	0.0 %	0.0 %	0.0 %

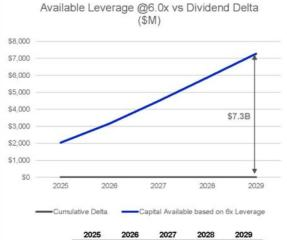
- By 2029, AFFO** will be sufficient to fund a \$6.26 per share annual dividend
- The cumulative delta between AFFO and a dividend payout at \$6.26 p/s is \$1.3B from 2025 to 2029
- There is \$4.8B in capital available at 6.0x leverage to fund that delta.
- Alternatively, proceeds from the sale of Fiber can be reserved for future dividend payouts.

^{*}Boots Tower Co reflects the standalone Tower Co business after the sale of Fiber, with transaction proceeds used as follows: \$6.5B debt paydown; \$1.9B share buyback and \$2.8B buyout of ATT/TMO subleases

^{**} All references to AFFO are after discretionary capex @2024 Boots Capital Management, LLC

Boots Tower Co** Dividend @ \$4.62+ per share





4.7x

4.4x

58% 64% 78% 71%

4.1x

- Annual dividend funded at 90% of AFFO**
- Dividend @\$4.62 per share with annual growth of 6-8%
- > There is \$7.3B in capital available at 6.0x leverage.
- *Boots Tower Co reflects the standalone Tower Co business after the sale of Fiber, with transaction proceeds used as follows: \$6.5B debt paydown; \$1.9B share buyback and \$2.8B buyout of ATT/TMO subleases
 ** All references to AFFO are after discretionary capex

5 4x

Leverage

Dividend Growth

^{©2024} Boots Capital Management, LLC